

**Zeno Staub** CEO Martin Sieg Castagnola
CFO

Thomas Heinzl
Designated CFO

July 28, 2020

# Cautionary statement regarding forward-looking statements and disclaimer

July 28, 2020

This document may contain projections or other forward-looking statements related to Vontobel that are subject to known and unknown risks, uncertainties and other important factors. These projections and forward-looking statements reflect management's current views and estimates. By their nature, forward-looking statements involve risks and uncertainties because they relate to events and depend on circumstances that may or may not occur in the future. Vontobel's future results may vary materially from the results expressed in, or implied by, the projections and forward-looking statements contained in this document. Potential risks and uncertainties include, in particular, factors such as general economic conditions and foreign exchange, share price and interest rate fluctuations as well as legal and regulatory developments. Vontobel has no obligation to update or alter its forward-looking statements based on new information, future events or other factors.

This presentation and the information contained herein are provided solely for information purposes, and are not to be construed as a solicitation of an offer to buy or sell any securities or other financial instruments in any jurisdiction, in particular Switzerland and the United States. No investment decision relating to securities or financial instruments of or relating to Vontobel Holding AG or its affiliates should be made on the basis of this document. No representation or warranty is made or implied concerning the information contained herein, and Vontobel Holding AG assumes no responsibility for the accuracy, completeness, reliability or comparability thereof. Information relating to third parties is based solely on publicly available information which is considered to be reliable. Vontobel undertakes no obligation to update or revise its forward-looking statements if circumstances or management's estimates or opinions should change except as required by applicable Swiss laws or regulations.

A glossary of non-IFRS performance indicators and abbreviations is provided in the half-year report on pages 51 - 52.

**Image on cover page:** St. Gallen and the entire region embody the qualities that make Switzerland strong and distinctive: successful entrepreneurship and excellent education. Through its presence in this city that lies close to the border of three countries, Vontobel has ties to the St. Gallen-based Bank Wegelin – the oldest in Switzerland – which later became Notenstein La Roche Privatbank AG and was subsequently acquired by Vontobel. With its investment solutions, the globally active investment manager Vontobel serves both individual wealth management clients and institutional investors in St. Gallen and across the region.

**Overview** 

July 28, 2020

### **Highlights**

Strategic levers

Financial results for first half of 2020

Outlook

Questions and answers

#### Good performance in challenging times

July 28, 2020

#### Key figures as of June 30, 2020

#### Advised client assets

#### CHF 218.6 bn

of which CHF 193.4 bn assets under management

#### **Net new money**

CHF 7.4 bn (7.5%<sup>1</sup>)

#### **Operating income**

#### CHF 623.0 mn

(flat or +1% adjusted<sup>2</sup>)

#### **Group net profit**

#### CHF 129.2 mn (-1%)

Profit before tax CHF 156.1 mn (+4% or +6% adj.<sup>2</sup>)

#### **Earnings per share**

**CHF 2.18** 

(-2%)

#### **Return on equity**

13.4%

#### **Capital ratios**

CET1 13.8% Tier 1 20.2%

<sup>&</sup>lt;sup>1</sup> Annualized, in % of AuM at the beginning of the period

<sup>&</sup>lt;sup>2</sup> In H1 2019 excluding integration costs for Notenstein La Roche (NLR) of CHF 7.9 million and a special dividend from our participation in SIX Group AG of CHF 6.9 million; in H1 2020 excluding implementation costs of CHF 4.1 million related to Vontobel's realignment as a fully client-centric investment manager

#### Investment focus and strong technology infrastructure pay off

July 28, 2020

### Fully client-centric investment manager

- Strategic realignment announced in December 2019 implemented
- Performance of business confirms strategic direction

### Resilient while navigating corona crisis

- Continuous support for clients throughout lockdown, weathered extreme market dislocation, demonstrated resilience and robustness
- Reaping the rewards of continuous and consistent investments in technology over the last decade: all workstations globally run on Swiss private cloud, active use of digital client onboarding

### Net new money RoA

- Strong net new money positive flows across all asset classes
- Good Return on Assets (RoA) with a large proportion of stable recurring commission income

#### **Operating income**

- Recurring revenues up slightly due to higher average AuM
- Transaction-based revenues positively impacted by market volatility; business model focus is on recurring asset-linked revenues

#### Risk

- No credit losses / no exposure to corporate lending
- RWA in line with end-December 2019 despite increased regulatory requirements

#### **Overview**

July 28, 2020

### Highlights

### **Strategic levers**

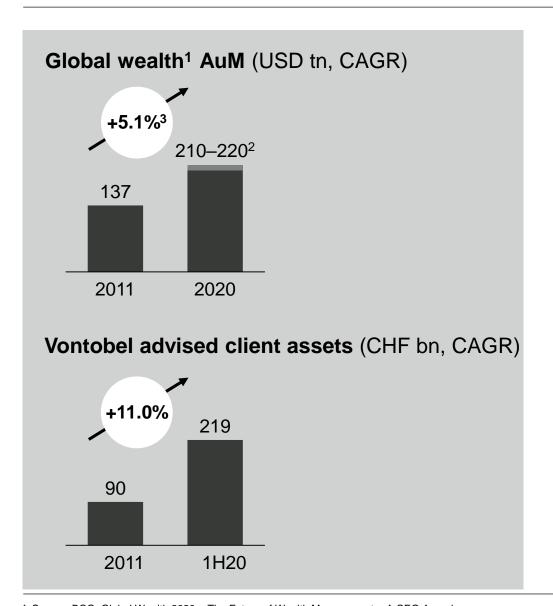
Financial results for first half of 2020

Outlook


Questions and answers

# Vontobel has delivered consistently high growth over the last 10 years

July 28, 2020



Move to a pure-play investment manager based on 4 strategic levers to drive further value creation



<sup>&</sup>lt;sup>1</sup> Source: BCG: Global Wealth 2020 – The Future of Wealth Management – A CEO Agenda

<sup>&</sup>lt;sup>2</sup> Range of projected global wealth development between "quick rebound" and "lasting damage" scenarios

<sup>&</sup>lt;sup>3</sup> Growth is calculated on the medium scenario; in CHF, growth corresponds to 5.2% p.a.

#### New way of working to realize the full potential of strategic levers and further accelerate growth

July 28, 2020

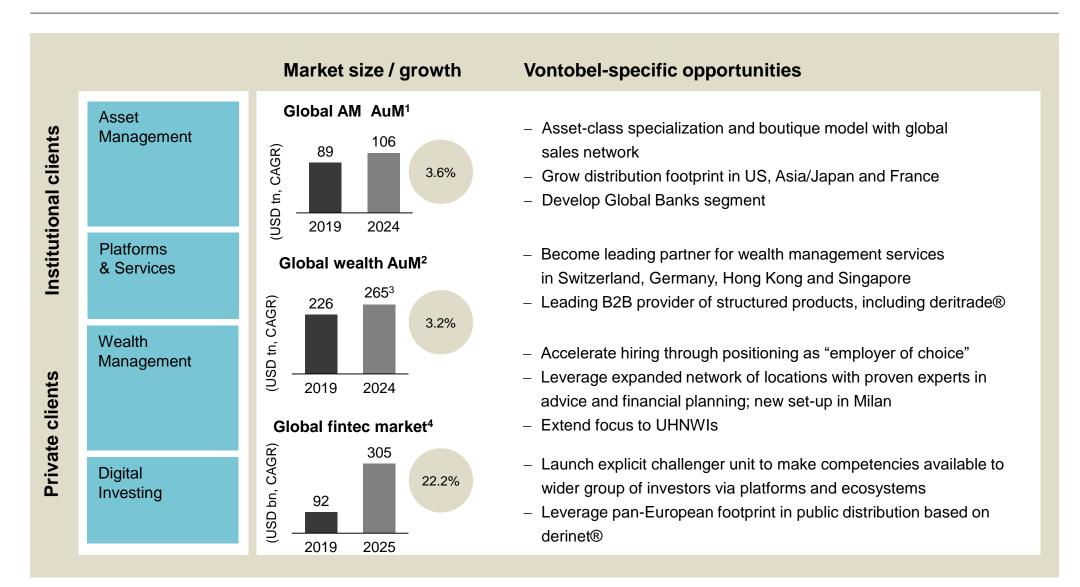
strategic levers **Asset Management Investments** creating value for clients One Vontobel **Platforms & Services Structured** Solutions **Wealth Management** & Treasury **Technology & Digital Investing Services** / tech background Client Units Centers of Excellence

Setup to successfully deploy

- Strict focus of Client Units on
- Fast, effective and direct access to all capabilities for all clients
- One global investment function rooted in a multi-boutique set-up
- Group-wide deployment of technology to benefit clients
- Attract, develop and retain top talent, gradually moving towards a workforce with more millennials

# Client Units are focused on seizing attractive growth opportunities in significant asset and fee pools

July 28, 2020



<sup>&</sup>lt;sup>1</sup> Source: BCG: Global Asset Management 2020 – Protect, adapt, and innovate

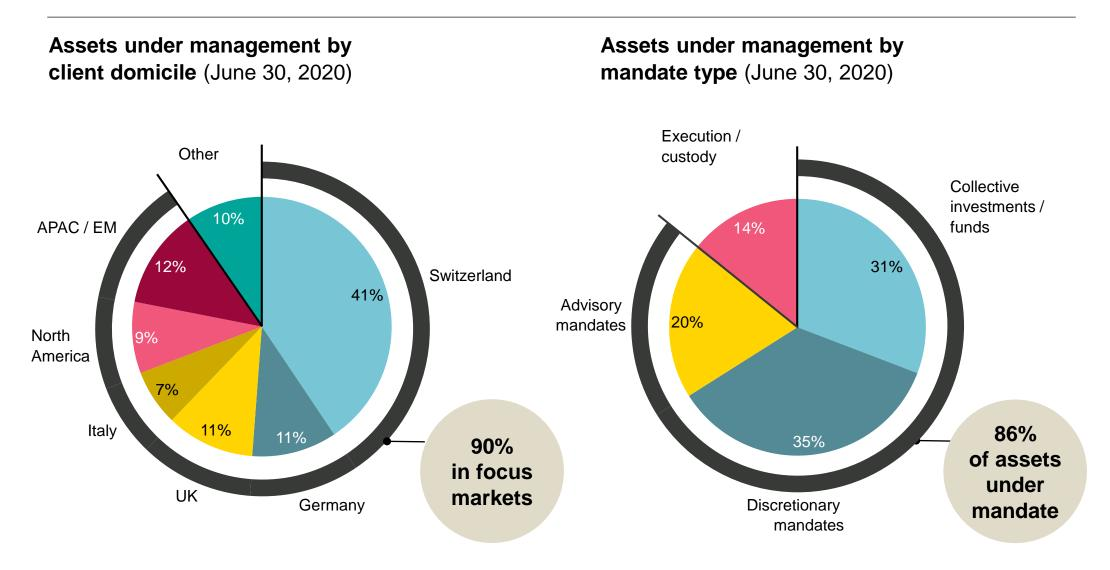
<sup>&</sup>lt;sup>2</sup> Source: BCG: Global Wealth 2020 – The Future of Wealth Management – A CEO Agenda

<sup>&</sup>lt;sup>3</sup> Based on middle scenario of slow recovery

<sup>&</sup>lt;sup>4</sup> Source: Market Data Forecast, market reports: Fintec Market ID:8751

#### Current business mix is well diversified and resilient

July 28, 2020

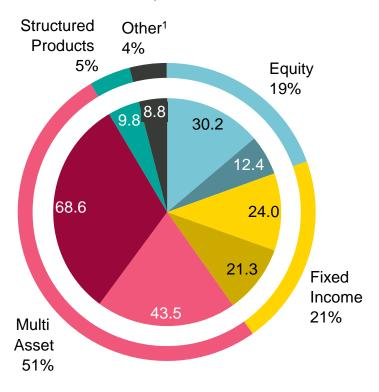


# Vontobel's investment offering with proven processes and conviction

July 28, 2020

#### Advised client assets by asset class

(CHF bn; June 30, 2020)



#### Focus and expertise in investments

- Each boutique draws on specialized investment talent, a strong performance culture and robust risk management
- Our convictions are the result of our relentless in-depth analysis and ingenuity
- Around 300 investment managers around the globe in Zurich, New York, London and Asia
- Top 2 in European cross-border fund flows in first half of 2020<sup>2</sup>
- Largest issuer of structured products in Switzerland with growing European and Asian footprint
- Growing market shares in all European and Asian markets<sup>2</sup>

Quality Growth TwentyFour AM Structured Products

Sustainable Eq Multi Asset Other

Fixed Income WM Investments

<sup>1</sup> Other includes AuM and other advised client assets not managed by Investments and corrects for double counts of CHF 1.3 bn in the boutiques

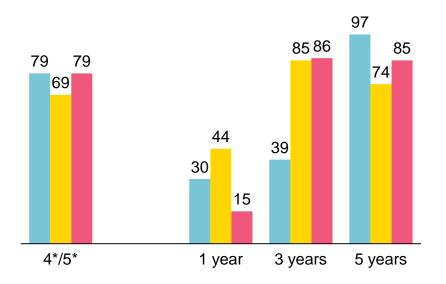
<sup>&</sup>lt;sup>2</sup> See page 34 in the appendix

#### **Excellence through the cycle**

July 28, 2020

#### Track record in funds

(% of 4\* & 5\* rating, % of 1st and 2nd quartiles1)



### Longstanding track record based on a proven investment process

- Strong medium- to long-term performance
- YTD performance of selected high-conviction portfolios lagging as corona-induced liquidity squeeze did not properly recognize quality
- Vontobel has managed several market dislocations in the past and is well positioned for the future with a strong long-term approach
- Client trust in Vontobel's investment approach and capabilities is reflected by significant inflows – positive in both Q1 2020 and Q2 2020

Fixed Income

Multi Asset

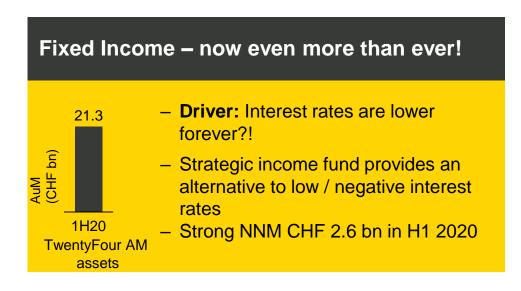
<sup>&</sup>lt;sup>1</sup> Based on Morningstar rated funds; asset weighted

#### Continued strong traction in growth areas

July 28, 2020

# Emerging Markets – a specialist approach - Driver: 59% of GDP¹ already generated in Emerging Markets and the proportion is growing; avg. allocation to EM assets is far lower - Good performance, won 40 awards in 2019 - NNM CHF 0.5 bn in H1 2020







Assets in the different categories are not mutually exclusive. Certain Vontobel strategies belong to more than one category.

<sup>&</sup>lt;sup>1</sup> IMF, based on PPP-adjusted USD

<sup>&</sup>lt;sup>2</sup> BCG, World Economic Forum report

<sup>&</sup>lt;sup>3</sup> Awarded "Best Sustainable Asset Manager" by Geneva Forum for Sustainable Investments (GFSI)

#### **Overview**

July 28, 2020

Highlights

Strategic levers

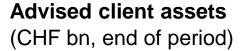
Financial results for first half of 2020

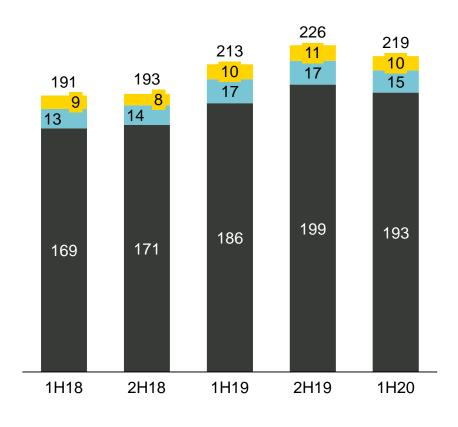
Outlook

Questions and answers

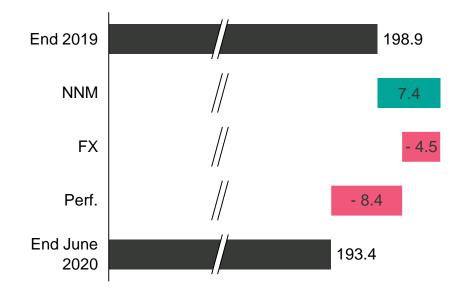
#### Advised client assets at CHF 218.6 billion Corona impact partially offset by strong net new money

July 28, 2020





### AuM development (CHF bn)



Assets under management
Other advised client assets

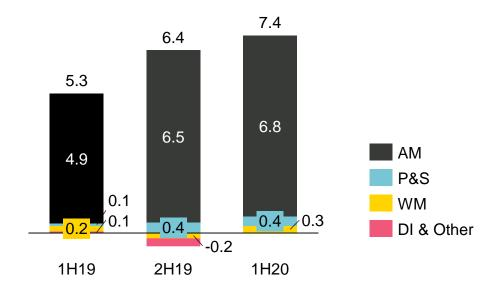
Structured products



#### Relative strength translates into strong net new money flows Vontobel ranks in top 2 in European cross-border fund flows

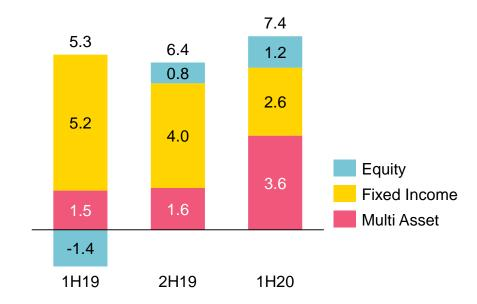
July 28, 2020

# **Strong flows of institutional clients** (CHF bn)



- Asset Management with annualized growth of over 11%
- Platforms & Services generated annualized growth in net new money of 4.8%
- Interaction with private clients was more hampered by corona pandemic than with institutional clients

### All asset classes with good inflows (CHF bn)

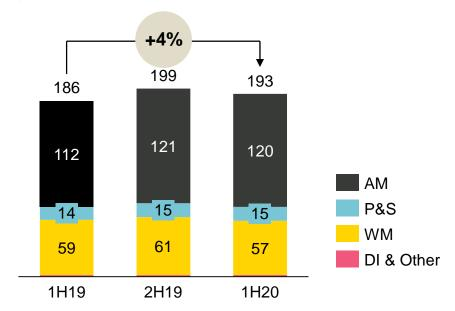


- Net new money was well diversified with all asset classes recording positive flows
- Fixed Income continued to attract very good inflows, despite market flows being hit hard during the corona crisis

# Assets under management recovered after lows in March – average AuM above first-half and close to second-half of 2019

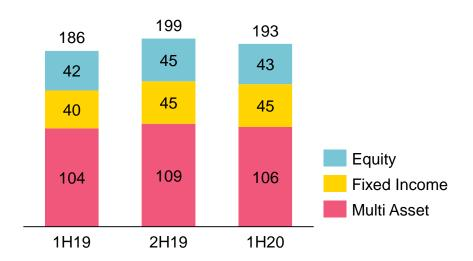
July 28, 2020

### Assets under management by Client Unit (CHF bn)



- Strong net new money partially offset negative impact of foreign exchange rates as well as negative market performance
- Average assets under management in H1 2020 at CHF 191 billion, far exceeding H1 2019 (CHF 180 billion), reflected by 7% growth in advisory and management fees
- AuM end-H1 2020 were slightly higher than average in H2 2019 of CHF 192 billion

# Assets under management by asset class (CHF bn)

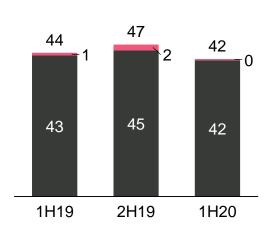


- Negative market impact on all asset classes in March with Emerging Markets hit hardest
- Recovery started in April but AuM were not back to end-2019 levels in all asset classes

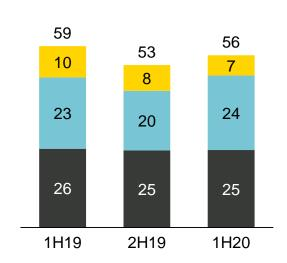
# RoA across Client Units reflects quality of our offerings with a large recurring commission-based component

July 28, 2020

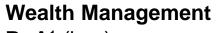


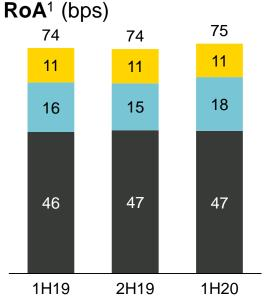


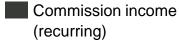
### Platforms & Services – EAM RoA¹ (bps)

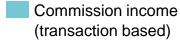


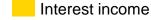
- Recurring commission income was very stable in all asset-linked businesses; in Asset Management, the asset mix had a minor impact of 1bp, as it shifted slightly from higher-margin equity to lower-margin fixed income products
- Transaction-based income increased in the business with EAM clients and Wealth Management clients and compensated for lower interest income due to lower USD interest rates
- Good performance fees in 2019 could not be replicated in corona environment in H1 2020













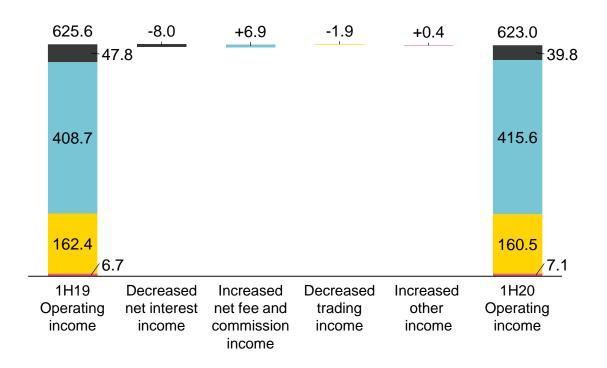
<sup>&</sup>lt;sup>1</sup> RoA annualized

# Large proportion of asset-linked revenues confirms focus on stability

July 28, 2020



(CHF mn)



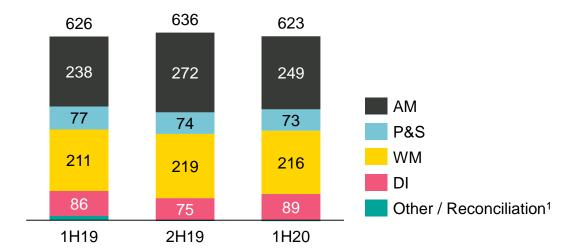
- Net interest income
  - Net fee and commission income
- Trading income
- Other income

- Operating income was flat. On an adjusted basis, i.e. excluding the one-off SIX dividend in 2019, operating income increased by 1%.
- Revenues of divested businesses were fully compensated; excluding those revenues, operating income increased by 2% on an adjusted basis.
- Commission income, representing the largest income component at 67% of total operating income, was up by 2%.
- 89% of commission income is recurring.
- In H1 2020 interest income represented only 6% of total operating income. Interest income decreased by CHF 8 million, reflecting the one-off SIX dividend of CHF 6.9 million in H1 2019 and the lower USD interest environment.
- Trading income was down 1% as higher volumes could not fully compensate increased hedging costs to maintain cautious risk appetite.

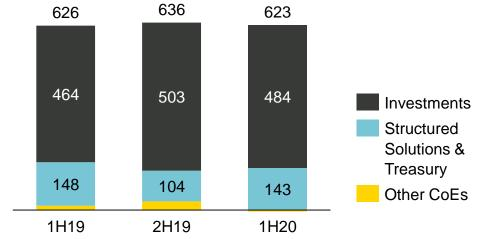
## Operating income generated by institutional and private clients increased

July 28, 2020

#### ... by client units (CHF mn)



#### ... by centers of excellence (CHF mn)



- Higher average asset base compared to H1 2019 and good RoA led to higher revenues in Asset Management and Wealth Management.
- Digital Investing benefited from high demand in leverage products<sup>2</sup> while Platforms & Services felt risk awareness of clients related to structured investment products.
- Investments generated higher operating income in H1 2020 compared to the same period last year.
- Operating income in Structured Solutions and Treasury was slightly down despite good trading volumes in leverage products and was negatively impacted by lower demand in structured investment products and increased hedging costs.

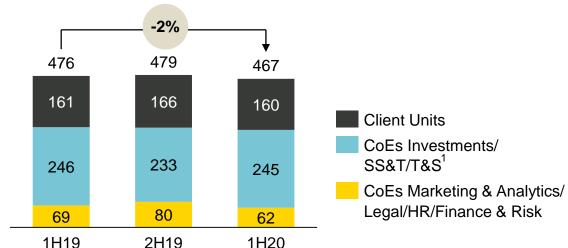
<sup>&</sup>lt;sup>1</sup> Other / Reconciliation contains treasury revenues in Structured Solutions and Treasury, transactional costs in Technology and Services not allocated to the client units and revenues of divested businesses. The SIX dividend received in H1 2019 falls also in this category

<sup>&</sup>lt;sup>2</sup> Nearly all leverage products of Vontobel are sold through public distribution and are shown in Digital Investing, while structured investment products are to a large degree sold via intermediaries and shown in Platforms and Services

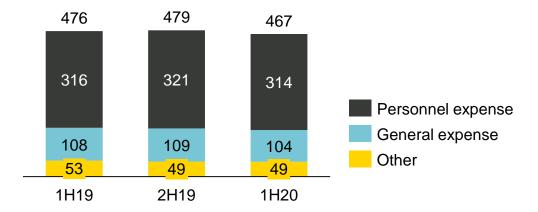
#### Operating expense down by 2%

July 28, 2020





#### ... by cost category (CHF mn)

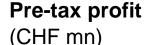


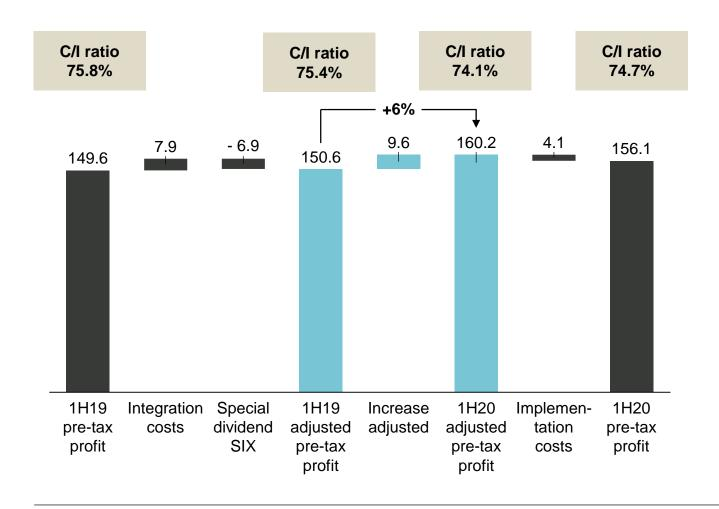
- Operating expense was down 2%, driven by lower direct expenses in Client Units and Centers of Excellence.
  - From a cost category perspective, lower operating expense was driven by reduced general expense and depreciation. Marketing and representation as well as travel costs were significantly lower during the corona lockdown while technology costs rose slightly.
  - Personnel expense was down 1% in line with average FTE despite implementation costs recognized in H1 2020.

<sup>&</sup>lt;sup>1</sup> CoE = Center of Excellence; SS&T = CoE Structured Solutions & Treasury; T&S = CoE Technology & Services

#### Adjusted pre-tax profit increases 6%

July 28, 2020





- Cost/income ratio improved slightly driven by lower expenses.
- Trade off between growth ambitions and cost efficiency remains a challenge.
- Implementation of new strategic set-up let to costs in different business areas. Synergies are captured mainly in Marketing & Analytics.
- Currencies had a negative impact of around 6% on pre-tax profit as the Swiss Franc strengthened against all major currencies; on a constant currency basis, pre-tax profit was up 10% or 12% on an adjusted basis.

# Good performance translates into solid net profit despite higher taxes

July 28, 2020

#### **Group net profit**

(CHF mn)

H1 2020	H1 2019	$\Delta$
623.0	625.6	0%
623.0	618.7	+1%
466.9	476.1	-2%
462.8	468.2	-1%
156.1	149.6	+4%
160.2	150.6	+6%
26.9	18.4	+46%
129.2	131.1	-1%
121.6	124.7	-2%
2.18	2.23	-2%
2.24	2.24	0%
13.4	14.3	-0.9pp
	623.0 623.0 466.9 462.8 156.1 160.2 26.9 129.2	623.0 625.6 623.0 618.7 466.9 476.1 462.8 468.2 156.1 149.6 160.2 150.6 26.9 18.4 129.2 131.1  2.18 2.23 2.24 2.24

- Group net profit declined by 1% to CHF 129.2 million.
- Taxes were 46% higher in H1 2020. In H1 2019, Vontobel benefited from deferred tax assets in Germany and a US tax refund. These and other positive effects helped drive the H1 2019 tax rate down to 12.3%. In H1 2020, it remained within the expected range at 17.3%.
- Group net profit excluding minority interest was CHF 121.6 million (-2%); EPS were CHF 2.18 (-2%) or flat on an adjusted basis.
- Return on equity decreased to 13.4% in H1 2020 compared to 14.3% in H1 2019.

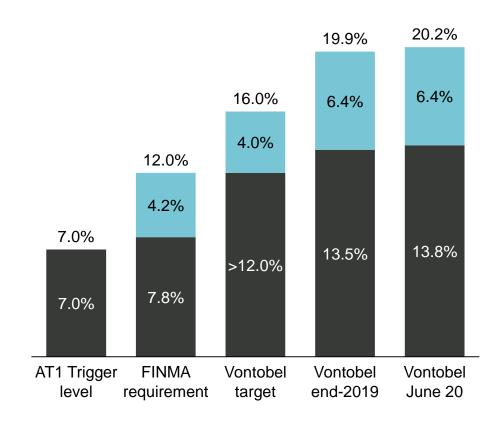
<sup>1</sup> One-off impacts in H1 2019 include integration costs of CHF 7.9 million and a special dividend of SIX Group AG of CHF 6.9 million as well; in H1 2020 it includes implementation costs of CHF 4.1 million

Further improvement in capital ratios reflects solid financial base

July 28, 2020

#### **Capital ratios**

- CET1 ratio increased to a very solid 13.8%
- Total Capital Ratio was 20.2%, compared to 19.9% at end-2019
- In H1 2020, risk-weighted assets were flat compared to end-2019 despite increased regulatory requirements (SA-CCR inflated RWA by 2%)
- Average LCR (Liquidity Coverage Ratio) is 186.3%, far exceeding FINMA requirement of 100%
- Leverage ratio is 4.8%





#### **Overview**

July 28, 2020

Highlights

Strategic levers

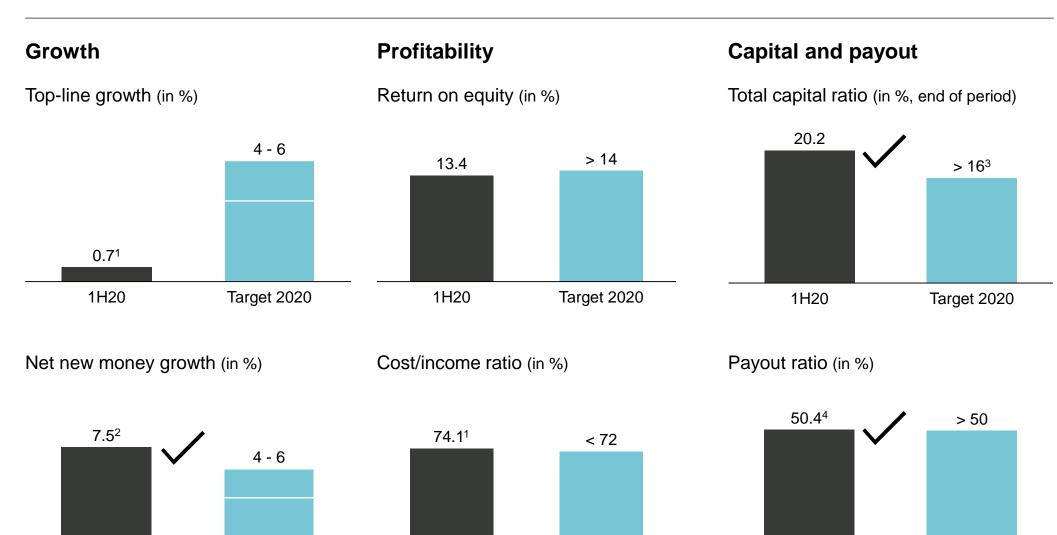
Financial results for first half of 2020

#### Outlook

Questions and answers

# We are in line with our 2020 targets for net new money, capital and the payout ratio

July 28, 2020



1H20

Target 2020

1H20

1H20

Target 2020

Target 2020

<sup>&</sup>lt;sup>1</sup> Adjusted

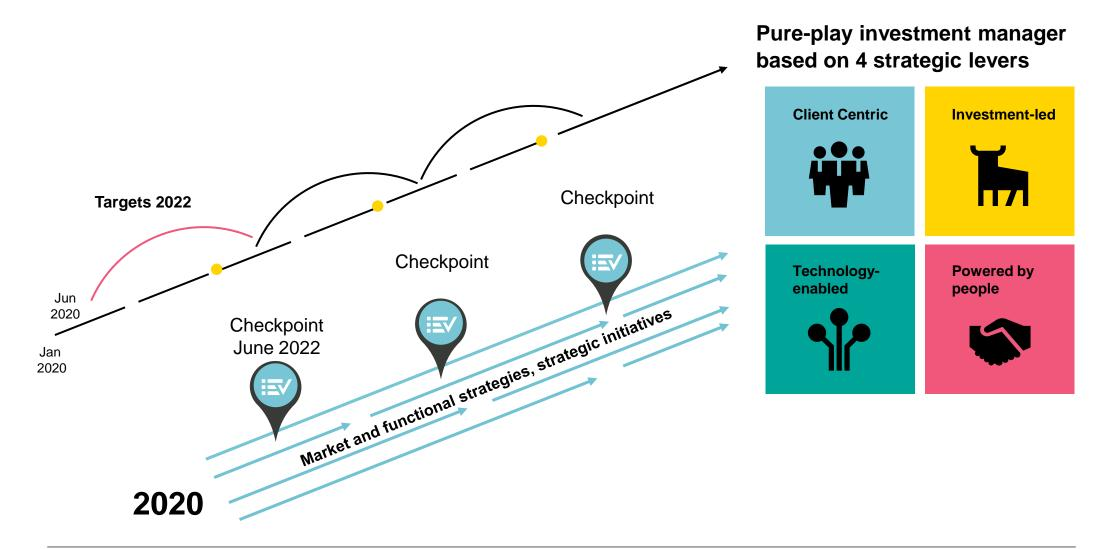
<sup>&</sup>lt;sup>2</sup> Annualized

<sup>3</sup> CET1 target of >12%

<sup>&</sup>lt;sup>4</sup> Based on dividend of CHF 2.25 paid out in 2020

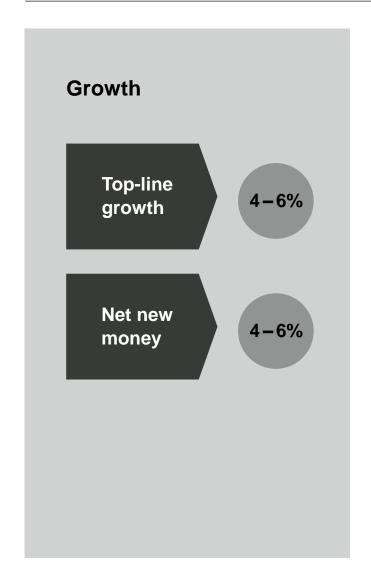
# Future business planning is focused on strategy execution based on 2-year planning cycles

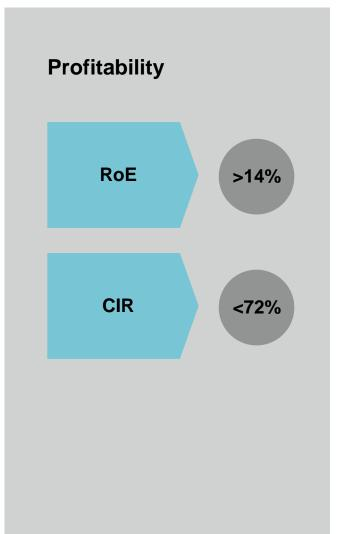
July 28, 2020




# Ambitious growth targets extended to 2022 despite uncertain and challenging times

July 28, 2020





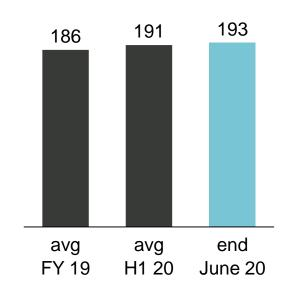


# Committed to building on strong foundations to transform change into opportunities

July 28, 2020

## Strong asset base with stable margin outlook

AuM (in CHF billion)



## Investment-led and technology-enabled

- Anticipating growing demand for professional investment solutions and for individually tailored expert investment advice across all Client Units
- Targeted use of technology solutions to profit from significant changes in the way clients select and interact with financial services providers

# Increased client focus will deliver growth

- Complement well-established assetclass specialization with increased regional sales focus and local footprint in Asset Management.
- Serve Global Bank clients worldwide on a coordinated basis.
- Extend focus to new client groups, accelerate hiring and leverage proven experts in Wealth Management.
- Become leading partner for wealth management services in Switzerland, Germany, Hong Kong and Singapore.
- Make competencies available to a wider group of investors via platforms and ecosystems.

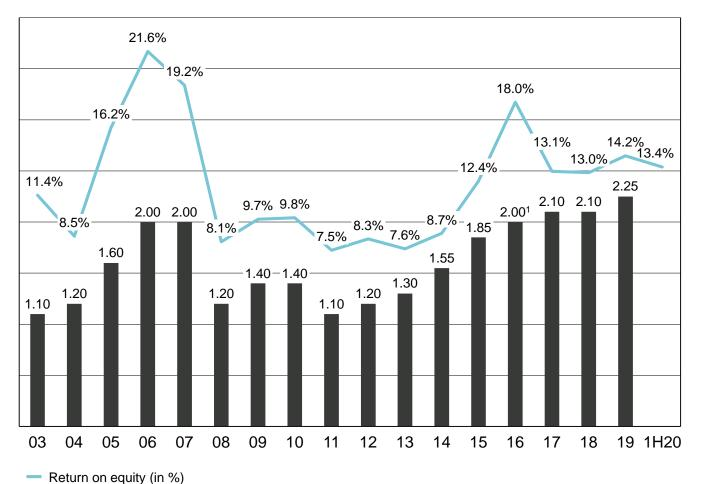


# Appendix

# Successful implementation of Vontobel's strategy has delivered attractive returns to shareholders for more than a decade

July 28, 2020

#### Return on equity and dividends



- Attractive business with average return on equity of 12.1% since 2003 – clearly above Vontobel's cost of capital
- Attractive dividend policy with a payout ratio of above 50%
- Increase in shareholders' equity of CHF 800 mn since 2003 without injection of fresh capital

Dividend (in CHF)

<sup>&</sup>lt;sup>1</sup> Of which special dividend of CHF 0.10

#### Technology and data as key success factors going forward

July 28, 2020



#### **People**



One speed end-to-end thinking



Client journey and intelligence



**Ecosystems** 



Modern Technologies

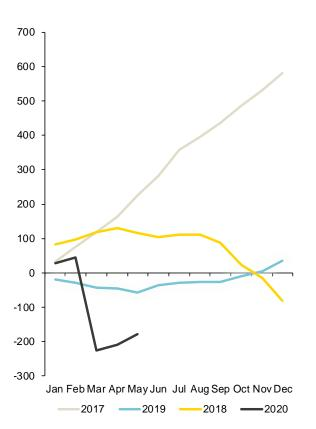
- Critical mass and depth to attract tech talent
- Continued investments in full stack, artificial intelligence and cloud skills
- Offer working environment with bridge to tech culture
- Technology area shifts to one-speed-delivery organization, interacting with client groups on a peer-to peer basis, interconnected by one agile way of working
- 93% of employees are already on one global platform
- Clients get faster and better access to new functionalities on an ongoing basis
- The set-up with dedicated Client Units and a shared Marketing and Technology & Services function allows us to learn more about our clients and upgrade our value proposition by delivering a relevant contextual and customized client experience
- Starting with the client's perspective, we think and act in ecosystems; for some clients, we are orchestrators; for others, we act as partners or suppliers/enablers
- Big data, artificial intelligence as well as cloud services are key
- Cloud strategy that fully respects data protection standards
- First-class cyber security

#### Relative strength reflected in strong net new money flows and increased market share in structured products

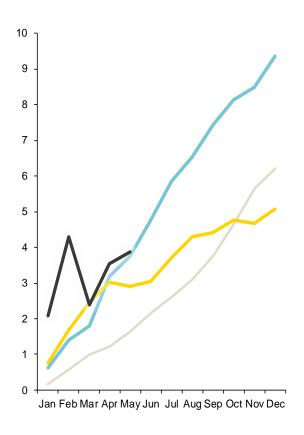
July 28, 2020

#### Cumulative flows in active funds<sup>1</sup> (CHF bn)

Market: Flows across European and cross-border funds



Vontobel: Broad-based flows across different focus markets



#### Market share of listed structured products

MARKETS	Rank	1H20	1H19 <sup>6</sup>
Switzerland <sup>2/3</sup>	1	34.7%	28.9%
Germany <sup>2</sup>	6	7.7%	6.3%
Sweden <sup>4/5</sup>	3	10.4%	7.4%
Finland <sup>4/5</sup>	2	8.9%	8.7%
Denmark	3	9.7%	3.5%
Italy <sup>4</sup>	2	17.5%	14.9%
France <sup>4</sup>	3	11.7%	7.0%
Netherlands <sup>4</sup>	4	8.0%	5.1%
Hong Kong	12	1.6%	1.3%

<sup>&</sup>lt;sup>1</sup> European and cross-border fund flows of 1489 active managers in Morningstar categories only and excluding Money Market funds and Fund of Funds; Source Market: Broadridge May 2020

<sup>&</sup>lt;sup>2</sup> Investment and leverage products

<sup>&</sup>lt;sup>3</sup> On exchange and on book

<sup>&</sup>lt;sup>4</sup> Leverage products

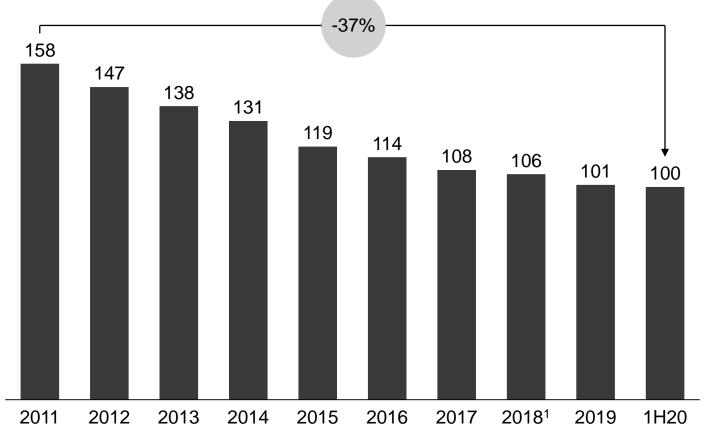
<sup>5</sup> NGM and OMX

<sup>&</sup>lt;sup>6</sup> Data sources have changed in some markets leading to different market share in H1 2019 compared to previously published figures

# Swiss market is fragmented and undergoing structural change – creating opportunities for Vontobel to accelerate growth

July 28, 2020

#### Private banks in Switzerland



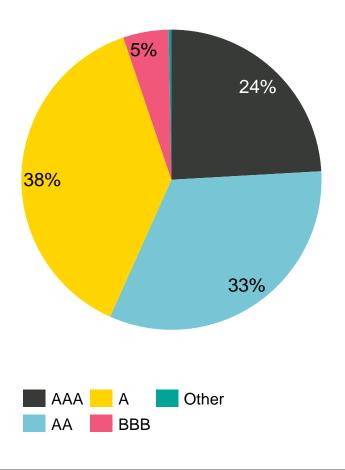
- Number of Swiss private banks has decreased by more than 30% since 2011
- Structural change is expected to continue
- Industry change is allowing Vontobel to attract new clients from banks that are:
  - Focusing their business model
  - Selling their franchise
  - Closing their operations ("silent consolidation")

<sup>&</sup>lt;sup>1</sup> One transaction in 2018 was the acquisition of Notenstein La Roche by Vontobel Source: Clarity on Performance of Swiss Private Banks (KPMG, August 2019)

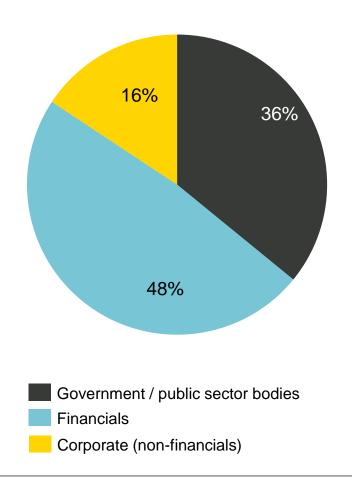
#### High quality of bond portfolio maintained

July 28, 2020

# Counterparty exposure by rating (end June 2020)



# Counterparty exposure by sector (end June 2020)



Note: Total issuer risk from debt instruments amounts to CHF 8.0 bn

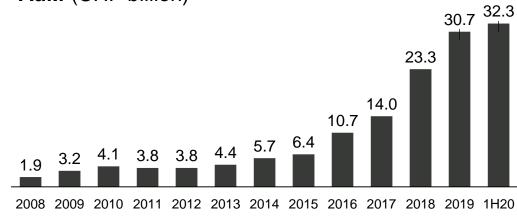
# Strong track record in ESG investing and expertise across the firm

July 28, 2020

#### **Pioneer in ESG investing**

- Own ESG research team for more than 20 years; today, more than 40 investment experts focus on ESG investment strategies in research and fund management
- Managed ESG strategies across different asset classes and approaches since 1998
- Signatory of PRI since 2010; in 2019, achieved above-benchmark scores in all 7 modules of the PRI reporting
- In 2019, formalized a Group-wide Sustainable Investing Policy
- 19 awards for Vontobel sustainable funds in 2019, including two Swiss sustainable fund awards for Swiss and Emerging Markets Equities
- Named Best Swiss Asset Management Company by Geneva Forum for Sustainable Investments

### One of the leading ESG managers in Switzerland AuM (CHF billion)



#### **Product range**

26 strategies/funds with sustainability criteria also offering customized solutions

Clean Technology fund with innovative tool to measure impact

Structured products based on underlyings screened according to sustainability criteria

Sustainable investment themes such as impact for good, water, diversity

#### Sustainability memberships and ratings

January 2020



**UN Global Compact:** Vontobel is committed to aligning its business activities and strategies with ten universally recognized principles on human rights, labor standards, environmental protection, and the fight against corruption in accordance with the UN Global Compact.



**Principles for Responsible Investments (PRI):** Vontobel is a signatory and has committed to implementing six principles for integrating sustainability into investment processes.



**Swiss Sustainable Finance (SSF):** As a founding member, Vontobel contributes to strengthening Switzerland's position in the international market for sustainable financial transactions.



**CDP** (formerly the Carbon Disclosure Project): Vontobel is a signatory to the CDP and its programs on climate change, water and forests.



**Climate Foundation Switzerland:** As an original member of this foundation, Vontobel finances projects for improving the energy efficiency of small to mid-sized businesses.



The sustainability rating agency **ISS ESG** has awarded Vontobel "Prime" status – placing it in the top sixth percentile in the reference universe of 44 asset managers worldwide.



The leading rating agencies **Sustainalytics** and **MSCI** have also assigned Vontobel an above-average sustainability rating.

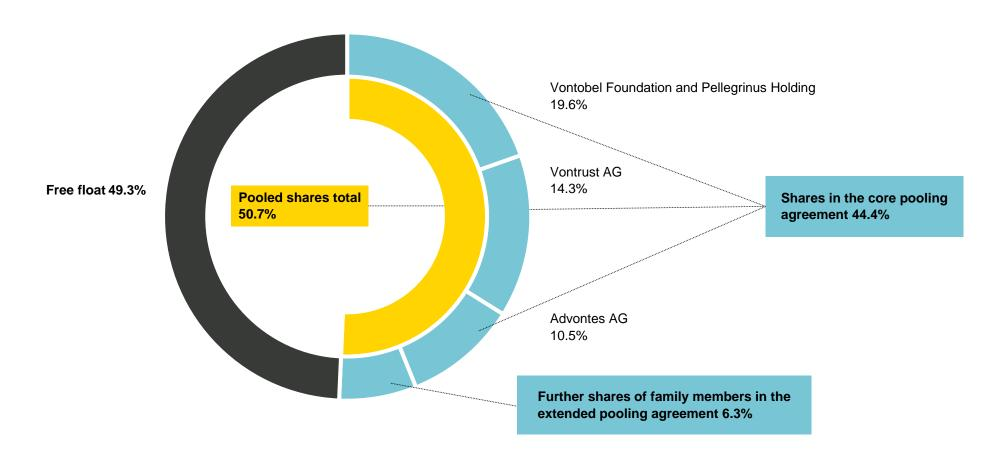


Vontobel is a member of the **Corporate Support Group** formed by the **ICRC** (International Committee of the Red Cross) and a select group of Swiss enterprises.

# Vontobel families hold more than 50% of share capital and are strongly committed to Vontobel

July 28, 2020

#### Shareholder structure<sup>1</sup>



<sup>&</sup>lt;sup>1</sup> Based on nominal share capital of CHF 56.875 mn of Vontobel Holding AG