

Investor Day 2022

Cautionary statement regarding forward-looking statements and disclaimer

This document may contain projections or other forward-looking statements related to Vontobel that are subject to known and unknown risks, uncertainties, and other important factors. These projections and forward-looking statements reflect management's current views and estimates. By their nature, forward-looking statements involve risks and uncertainties because they relate to events and depend on circumstances that may or may not occur in the future. Vontobel's future results may vary materially from the results expressed in, or implied by, the projections and forward-looking statements contained in this document. Potential risks and uncertainties include, in particular, factors such as general economic conditions and foreign exchange, share price and interest rate fluctuations as well as legal and regulatory developments.

The figures presented may not add up precisely to the totals provided in the tables and text. Percentages and percent changes are calculated based on rounded figures displayed in the tables and text and may not precisely reflect the percentages and percent changes and percent changes that would be derived from figures that are not rounded.

This presentation may contain information obtained from third parties, including ratings from rating agencies. The reproduction and distribution of third-party content in any form is prohibited except with the prior written permission of the affected third party. Third-party content providers do not guarantee the accuracy, completeness, timeliness, or availability of any information, including ratings, and are not responsible for any errors or omissions (negligent or otherwise), regardless of the cause, or for the results obtained from the use of such content. Third-party content providers give no express or implied warranties, including, but not limited to, any warranties of merchantability or fitness for a particular purpose or use. Credit ratings are statements of opinions and are not statements of fact or recommendations to purchase, hold or sell securities. They do not address the market value of securities or the suitability of securities for investment purposes and should not be relied on as investment advice.

This presentation and the information contained herein are provided solely for information purposes and are not to be construed as a solicitation of an offer to buy or sell any securities or other financial instruments in any jurisdiction, in particular Switzerland and the United States. No investment decision relating to securities or financial instruments of or relating to Vontobel Holding AG or its affiliates should be made on the basis of this document. No representation or warranty is made or implied concerning the information contained herein, and Vontobel Holding AG assumes no responsibility for the accuracy, completeness, reliability or comparability thereof. Information relating to third parties is based solely on publicly available information which is considered to be reliable.

Vontobel undertakes no obligation to update or revise its forward-looking statements based on new information, future events, or other factors or if circumstances or management's estimates or opinions should change, except as required by applicable Swiss laws or regulations.

A glossary of non-IFRS performance indicators and abbreviations is provided in the half-year report 2022 on pages 57 - 58.

Agenda

13:30 - 14:20	Welcome, Strategy update & financials	Zeno Staub, Thomas Heinzl
14:20 - 14:30	Q&A	
14:30 - 14:50	Strategic priority #1: Delivering future-proof investment solutions	Christel Rendu de Lint
14:50 - 15:00	Q&A	
15:00 – 15:20	Strategic Priority #2: Delivering best-in-class private client experiences	Georg Schubiger
15:20 – 15:30	Q&A	
15:30 - 16:00	Break	
16:00 – 16:20	Strategic Priority #3: Accelerating our US growth	Marko Röder, Georg Schubiger
16:20 - 16:30	Q&A	
16:30 – 17:00	Strategic Priority #4: Scaling value creation	Thomas Heinzl, Felix Lenhard and Caroline Knöri
17:00 – 17:10	Q&A	
17:10 – 17:15	Wrap up	Zeno Staub

Today's speakers



Zeno Staub CEO Head Investments



Thomas Heinzl CFO/CRO Head Finance & Risk



Christel Rendu de Lint Deputy Head Investments



Marko Röder Head Asset Management



Georg Schubiger Head Wealth Management



Felix Lenhard COO Head Technology & Services



Caroline Knöri Head Human Resources

Welcome, strategy update and financials

Zeno Staub CEO

Thomas Heinzl CFO

Strategy update Zeno Staub, CEO

Vontobel – empowering investors to build better futures



Empowering investors

We empower private clients, institutional investors and financial market intermediaries to achieve their objectives.



Pure-play buy-side investment firm

We take the client's perspective, master what we do, and only do what we master: active investment solutions.



Performance-focused multi-boutique model

This is our foundation for high conviction, highly-active investment management, with clients as long-term partners.




Responsible investing is part of our DNA

We are an early mover, offer products with ESG features since 1998 and are climate neutral since 2009.



Stable ownership structure

Family holding ensures that we think and act for the long term, while being a listed firm enables co-ownership and transparency.



201 B CHF Assets under Management

3

Client Units: Asset Management, Wealth Management and Digital Investing

6

Independent Investment Boutiques

1

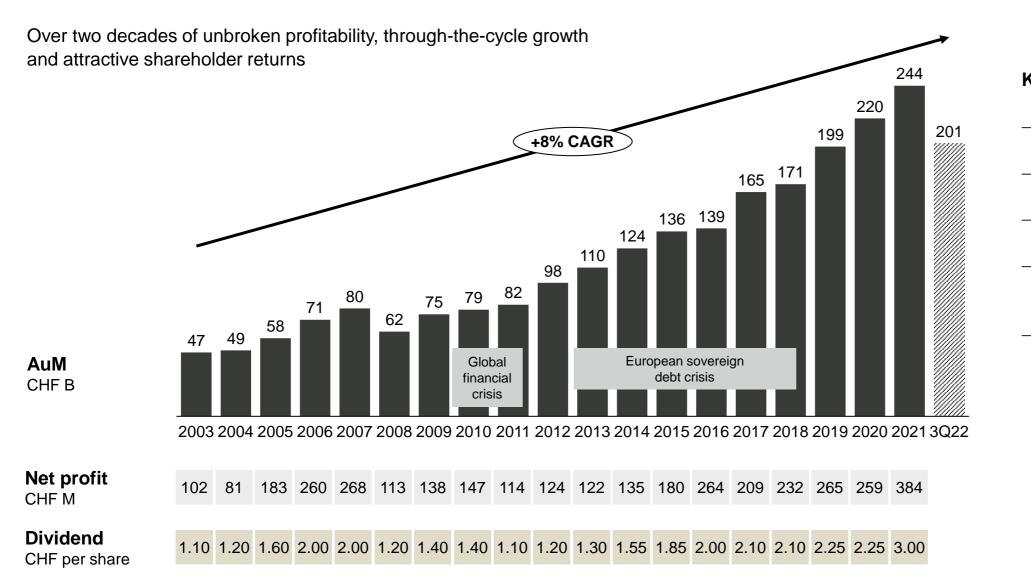
Center of Excellence for Structured Solutions & Treasury

300+

Investment professionals

26 Global locations

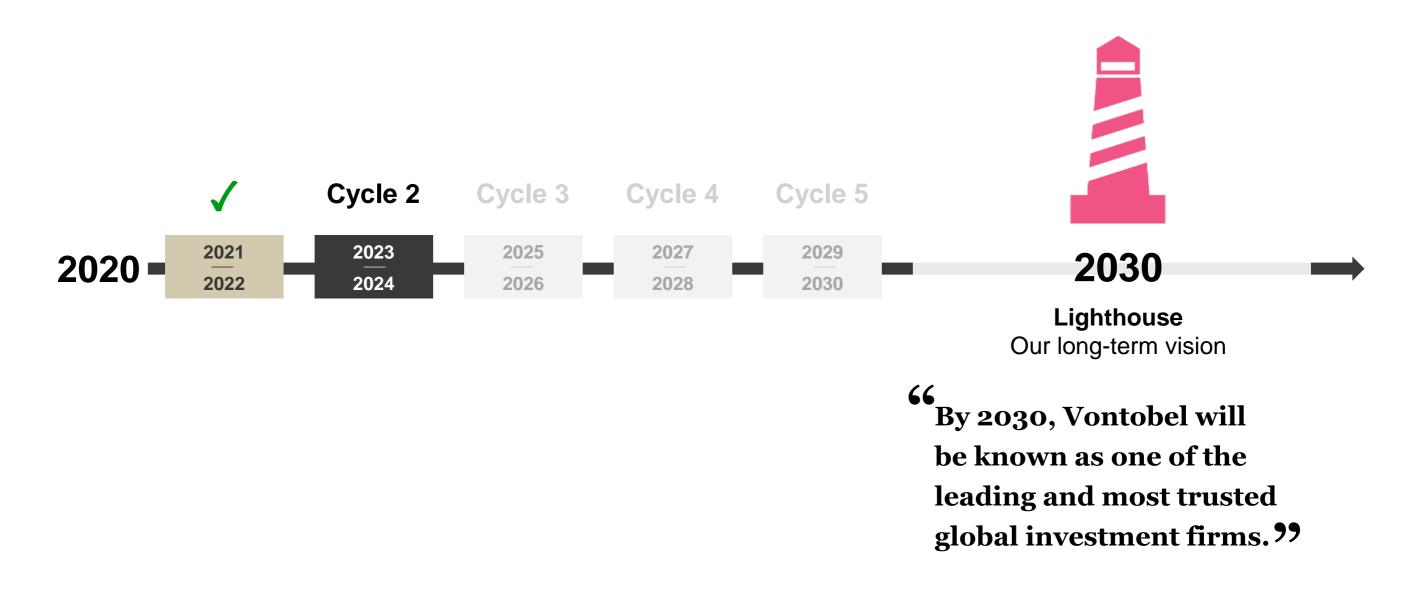
Strong track record of value creation and successfully navigating difficult markets



Key drivers

- Strict focus on investments
- Long-term orientation
- Conservative risk profile
- Foresight and early reaction to potential market difficulties
- Strict and disciplined execution

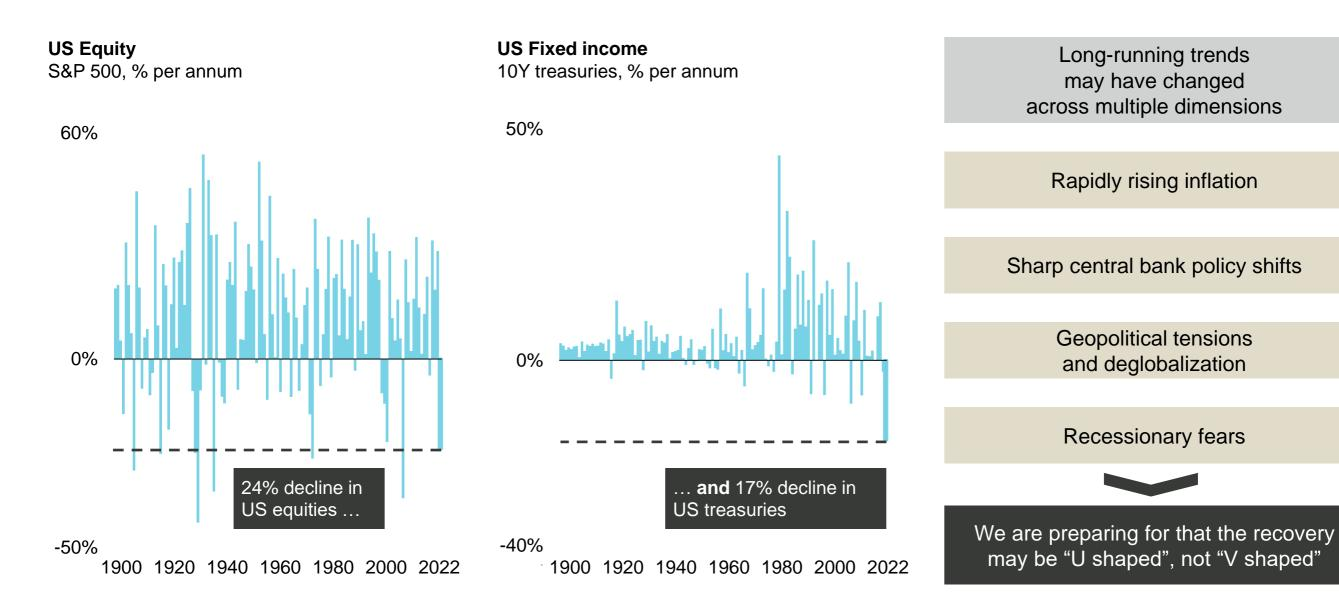
Introducing the next two-year strategic sprint towards our 2030 Lighthouse vision



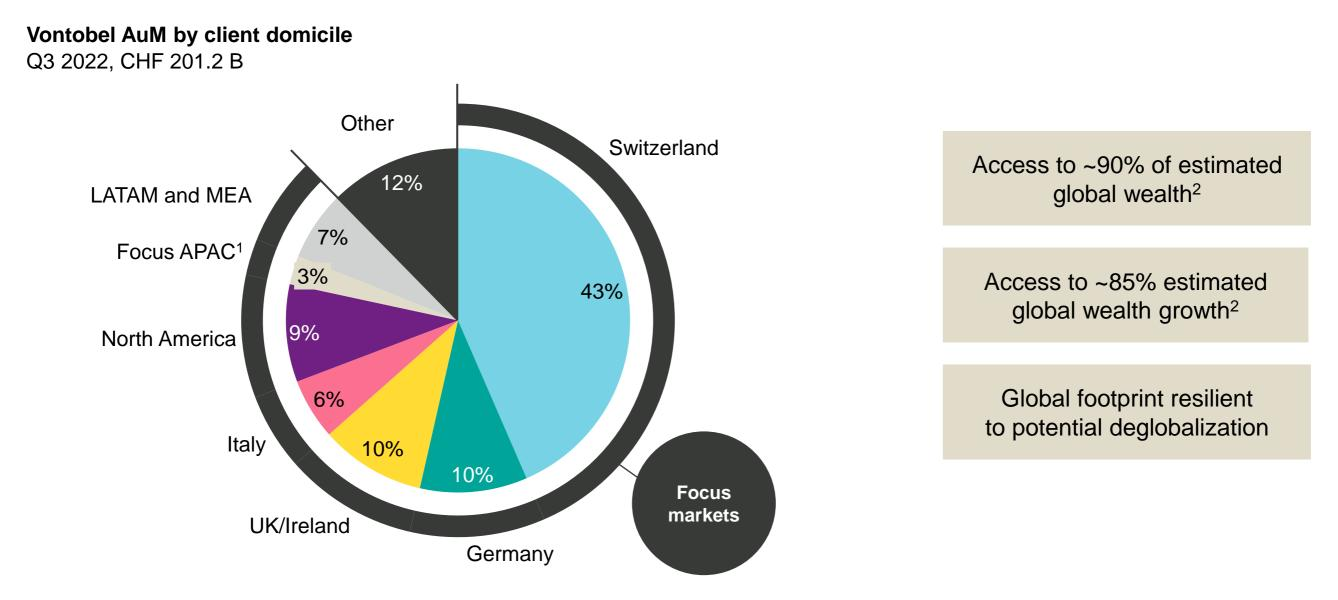
We have executed on the Strategic Priorities we set out for our first two-year sprint

Str	ategic Priorities 2020 – 2022	What we achieved	Sample p	proof points
ł	Deliver the Vontobel experience	 One of the strongest brands in Switzerland Net Promoter Scores exceeding even our own ambitions 	#1	Swiss financial industry brand ¹
ber 2020	Deliver a pure-play investment firm to all clients	 Strong WM results driven by investment-led growth Expanded our ESG product suite 	>14 B	WM NNM since 2020
nted in Septem	Deliver on tipping points to our future growth ambition	 Solid progress in the Global Banks and UHNW segments Completed the acquisitions of TwentyFour AM and UBS SFA 	9%	of AuM from North America
As presented in	Deliver the power of technology, data & analytics	 Adopted cloud-based data, analytics and marketing platforms Strengthened WM client lifecycle systems and digital services Implemented AM Target Operating Model (TOM) 	11	Advanced Analytics and AI projects executed
	Deliver a great place to work for people who want to excel	 Employee Survey results significantly above industry Successfully accessed global and diverse talent pools 	93%	of employees proud to work for Vontobel

2022 has seen unprecedented market declines



We serve clients in markets which combined represent >80% of global wealth, the highest absolute wealth accretion, and which are most likely to remain accessible

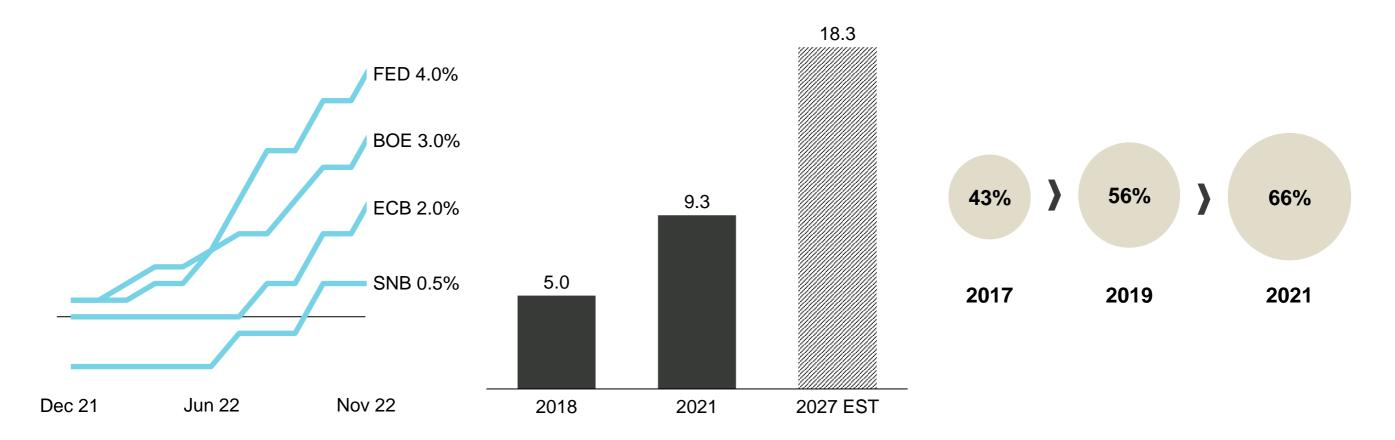


Our new priorities will also capitalize on key industry trends and market shifts

Higher rates and inflation Central bank main policy rate, % Private markets represent a large and growing asset class Global alternatives AuM, USD T

Growing client expectations on digital and hybrid capabilities

Global WM penetration of online and digital channels, of total customer base



Strategic Priorities 2023 – 2024

Delivering future proof investment solutions

New regimes

Review, diversify and enhance our offering

Private markets

Acquire capabilities to tap a large and growing segment

Transition to sustainability Expand our ESG offering and live our principles Delivering best-inclass private client experiences

Personalization at scale Develop mass-customized solutions

On-demand service models Build a unified hybrid client service model

Strict market focus Focus efforts on a strict set of developed markets $3 \bigoplus^{\text{Accelerating}}_{\text{our US growth}}$

Strong regional hub Prudently expand our US capabilities and footprint

Strengthen partnerships and distribution Existing and new partners

Global banks Deepen cooperation to maximize the distribution potential **COLD** Scaling value creation

Capital efficiency Strengthen cost management and capital allocation processes

Operational excellence Continuously improve systems and processes

Talent development Retain and develop the best

talent

Protect our margins and grow NNM from existing and new asset classes and strategies Acquire new clients and grow share of wallet and engagement

Acquire new clients seeking international diversification and expertise

Improve cost, capital and process efficiency

Our Strategic Priorities support our through-the-cycle financial targets

We reaffirm our through-the-cycle financial targets

Growth	1	Profitabil	ity	Capital and p	ayout
Operating income	4-6%	Cost/income ratio	<72%	CET1 ratio	>12%
Net new money	4-6%	Return on equity	>14%	Total capital ratio	>16%
				Payout ratio	>50%

We are well-positioned to continue to generate long-term shareholder value

Long-term oriented

Supported by majority family shareholder

Strict focus

Buy-side, client-centric investment firm targeting a focused set of developed markets

Clear avenues for growth

Organic and inorganic

Conservative firm risk profile

Solid capital position, proven risk culture and low market and credit risk

Capital efficient

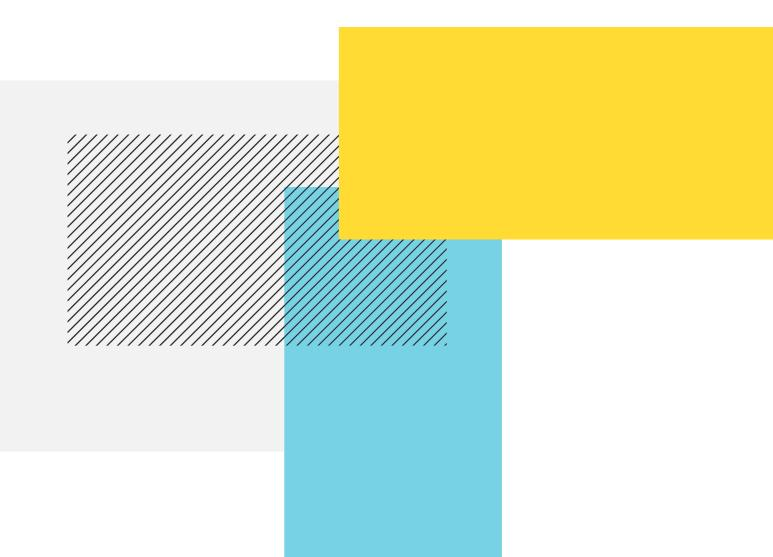
Highly capital efficient and capital accretive business model

Attractive shareholder returns

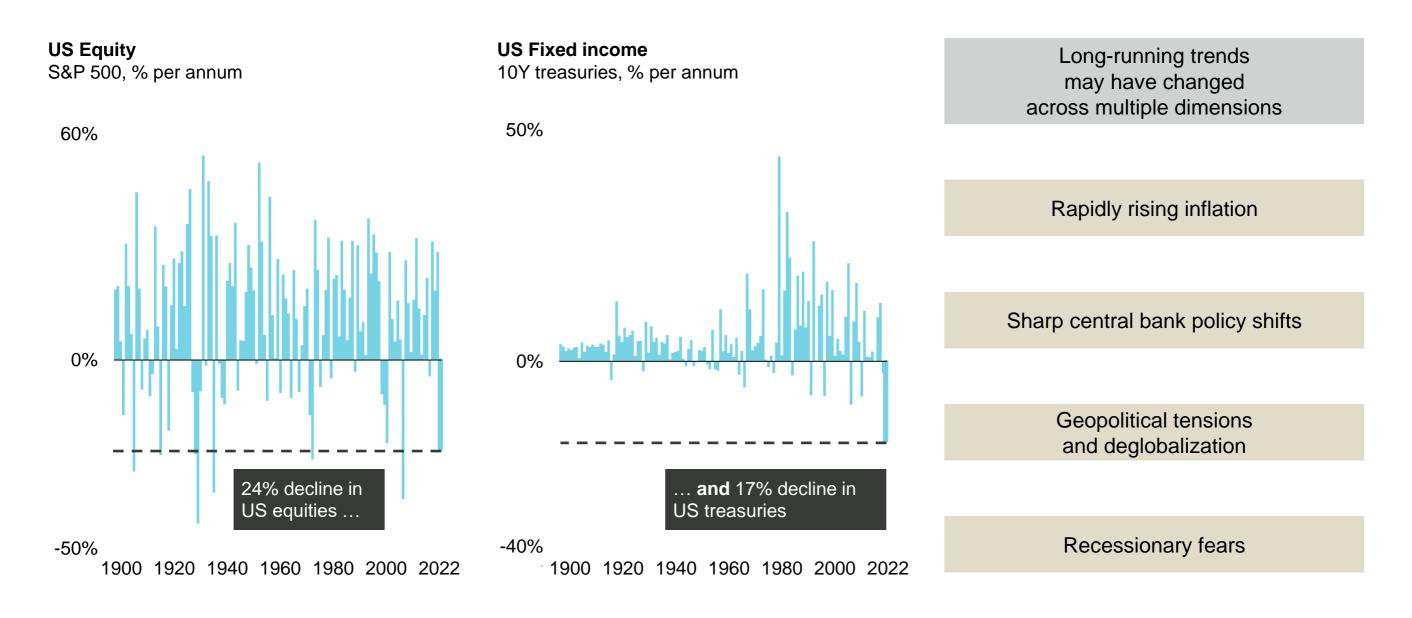
Strong dividend track-record without dilution and target payout ratio of >50%

Long-term shareholder value

Financials Thomas Heinzl, CFO



2022 has seen unprecedented market declines (recap)

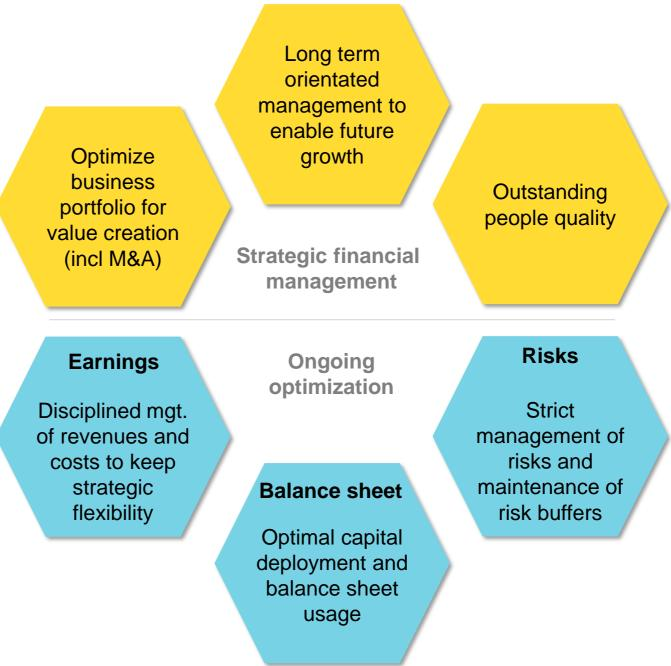


Trading Update 9M 2022

CHF B	3Q 2022	1H 2022	2021
Assets under management	201.2	208.6	243.7
Asset Management	107.8	118.3	142.9
Wealth Management	89.0	85.7	95.8
Net new money	-2.5	-1.0	8.1
Asset Management	-3.3	-4.0	1.9
Wealth Management	0.9	3.0	5.6

Translating our strategy (the "how")

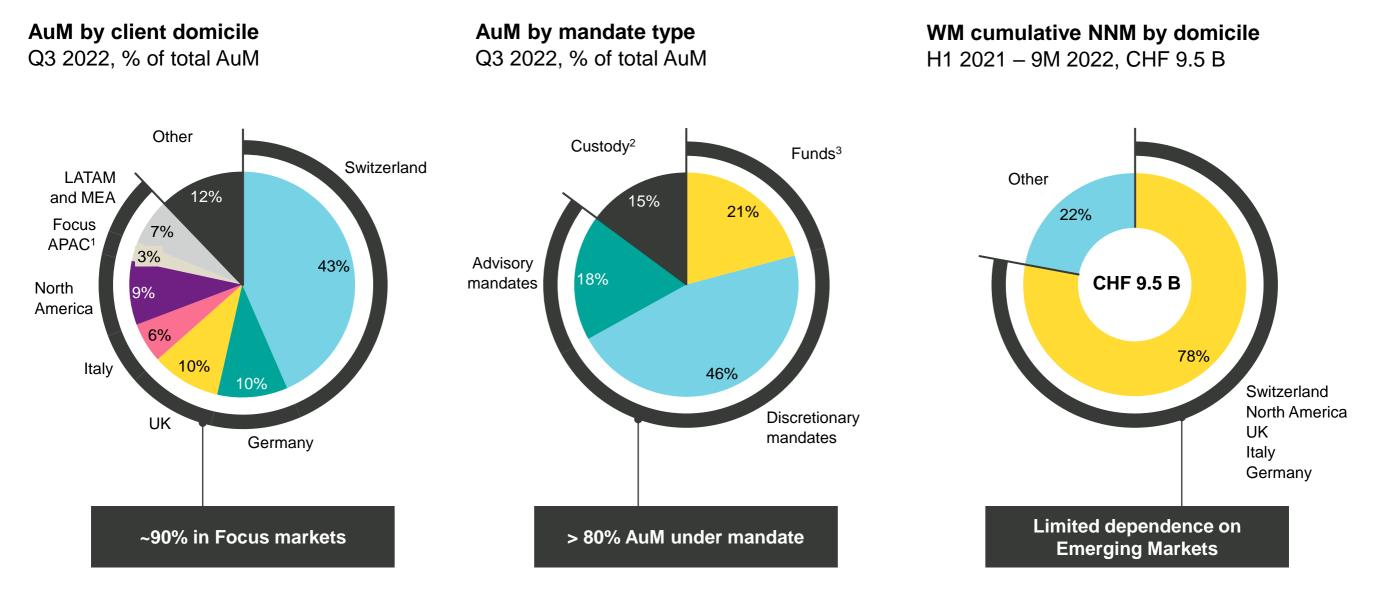
Long-term value creation through a capital light business model with a conservative risk profile



Starting point: diversified business mix, high share of recurring revenues and demonstrated capability to grow in developed markets



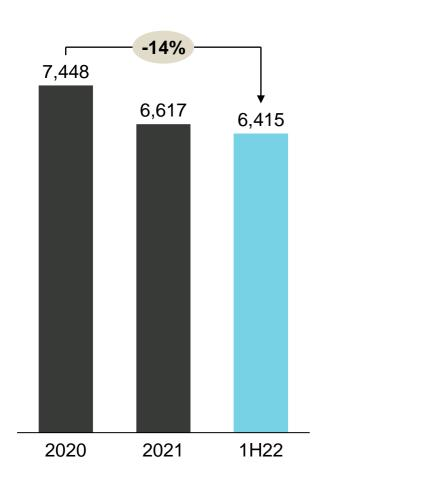
Vontobel



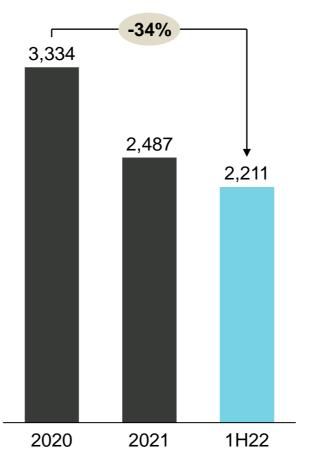
1 Singapore, Hong Kong SAR, Australia and Japan 2 Execution / Custody

Conservative risk profile and continued RWA reduction

Risk-weighted assets CHF M







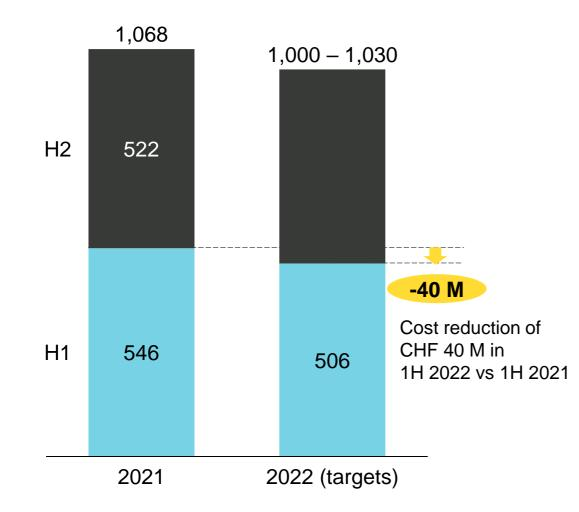


- Vontobel is not engaged in corporate banking/corporate lending (no "classic bank" profile)
- Reorganization in 2020 towards an even more capital light business model
- Increased focus on RWA and capital management
- Main drivers of RWA reduction
 - 1. Increased efficiency in capital management
 - Reduction of risk appetite since Q4 2021
 - 3. Market development

First measures of cost containment in place since Q1 2021



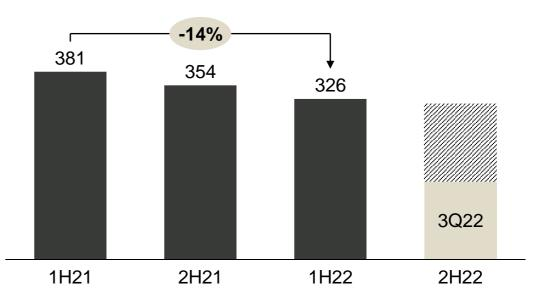
Total operating expense half and full year $\operatorname{CHF}\nolimits M$



Cost containment measures put in place in Q1 2022

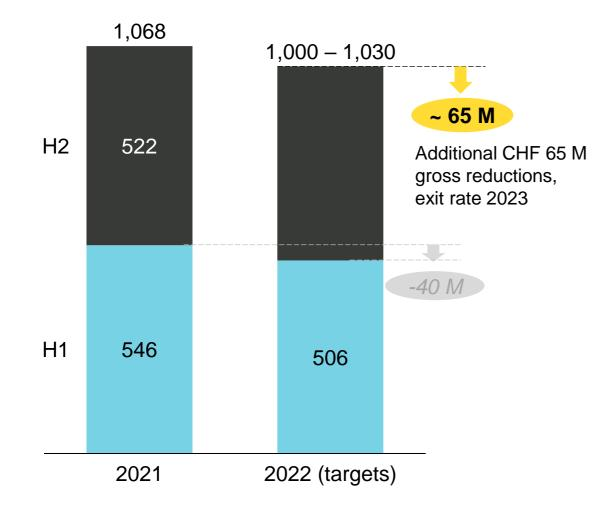
- Reduction of variable compensation
- Freeze of headcount growth
- Focusing of IT budget and spend

Personnel expense development CHF M



Further cost initiatives in progress for 2023

Total operating expense half and full year CHF M

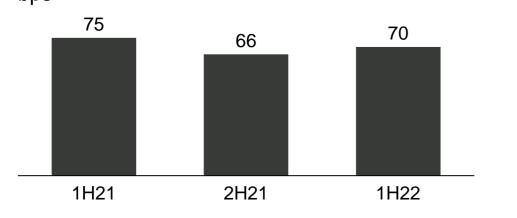


Cost containment measures put in place in Q1 2022

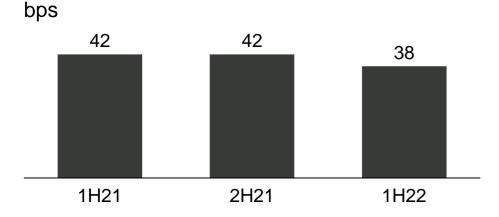
- Additional cost containment measures developed in Q3 2022, implementation started in October
- Measures comprise
 - 1. "Standard measures", e.g., external spend review
 - 2. Productivity increase, e.g., automation (increase cost discipline in all business areas)
 - Strict focus on strategy and alignment of business portfolio, e.g., WM Hong Kong
- Implement measures in 2023 and fully phase in benefits by year end
- Gross exit rate 2023 cost reductions of CHF 65 M require costs to achieve of CHF ~15 M

Continued focus on pricing discipline

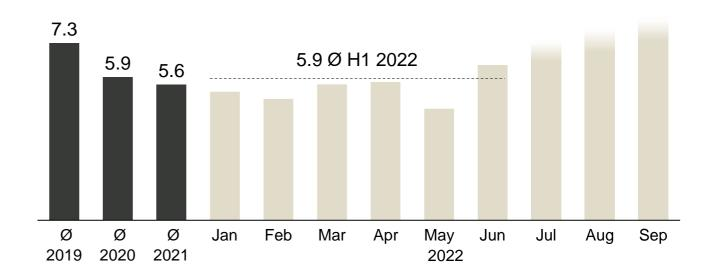
Wealth Management margins bps



Asset Management margins



Monthly net interest income CHF M



- Continued focus on pricing discipline in WM and AM
- Positive interest rates expected to continue driving increasing net interest income

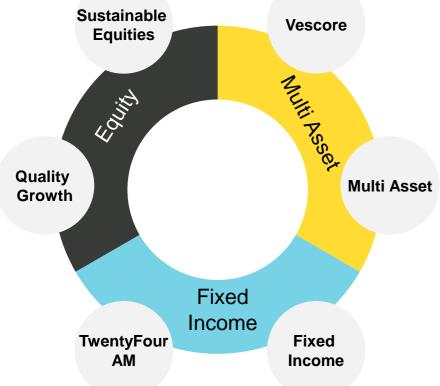
Vontobel



Strategic Priority 1 Delivering future-proof investment solutions


Christel Rendu de Lint Deputy Head of Investments

We are active managers with 6 boutiques spanning asset classes



We offer our expertise to all our clients

- The quality of the investment output should not depend on the clients' wallet size
- All investment teams, independent of their client portfolios must receive the same mission: produce investment excellence with institutional pedigree



Global reach

with onshore presence in Europe, US and Asia

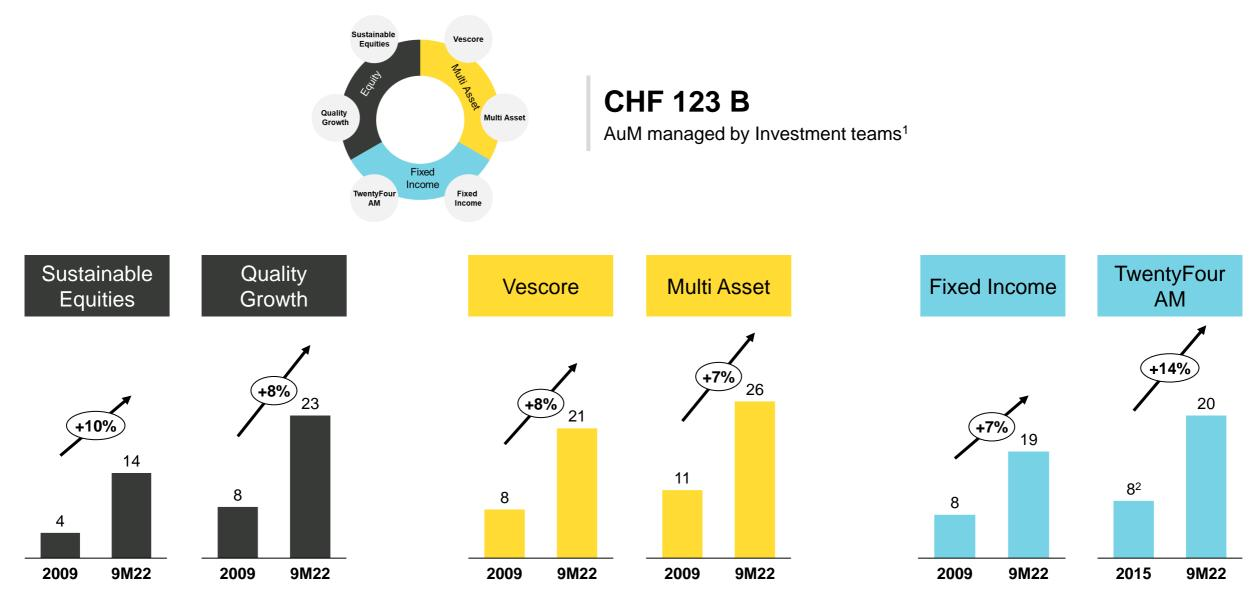
300+ Investment professionals

20 years+ Industry experience of Portfolio Managers

We manage a diversified range of strategies



We have a long-term track record of growing with our clients



Source: Vontobel as of 30.09.22

1 CHF 108 billion for Asset Management Client Unit and CHF 14 billion for Wealth Management Client Unit 2 As of the acquisition of TwentyFour

We will focus on 3 axes to "Deliver future-proof investment solutions"



New regimes

Delivering outperformance and offering active solutions in the context of new regimes



Private markets

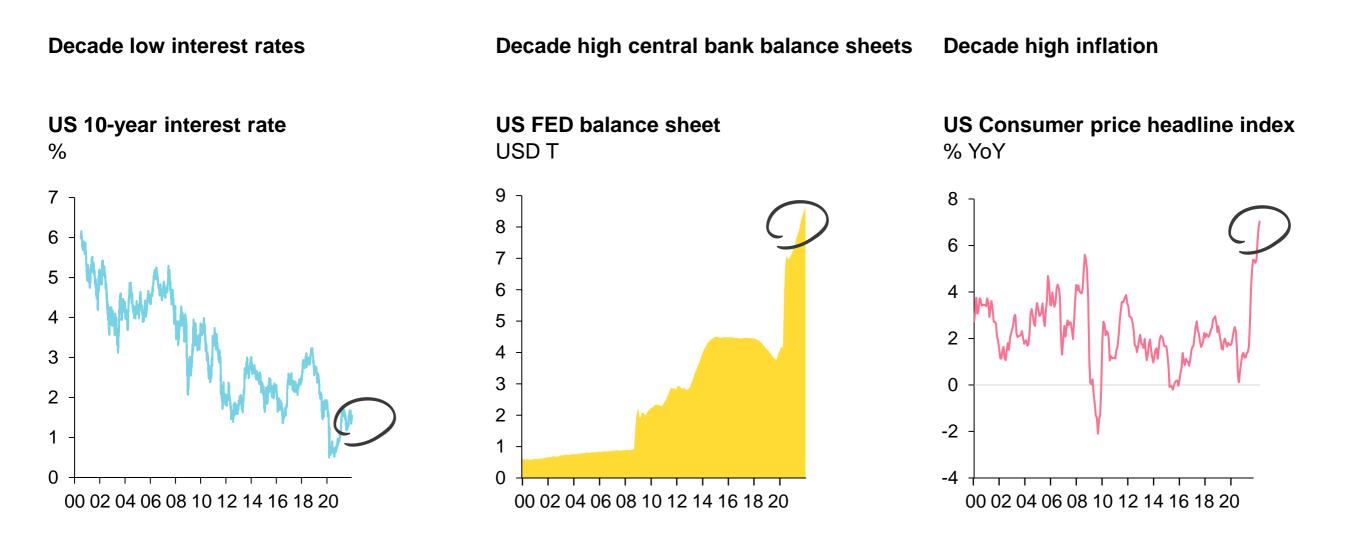
Bringing Private Markets to our clients through partnership(s)



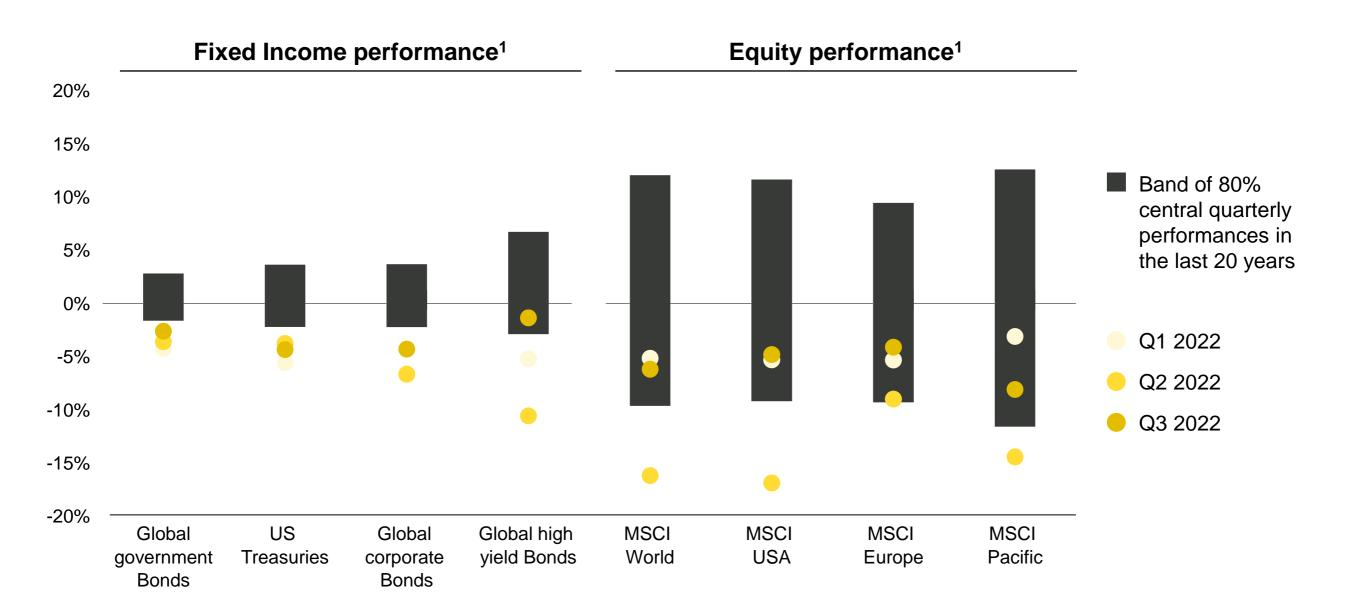
Transition to sustainability

Building ESG solutions to empower our clients to build a better future

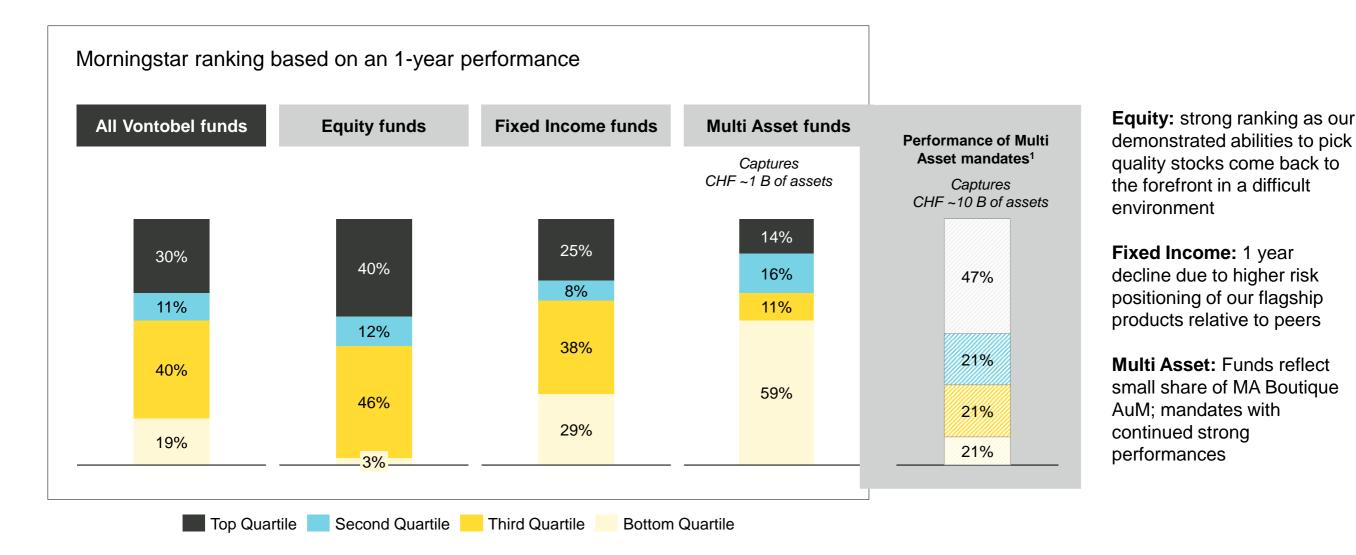
2022 has faced extraordinary starting macroeconomic conditions...



... leading to 3 consecutive quarters of outsized corrections across asset classes

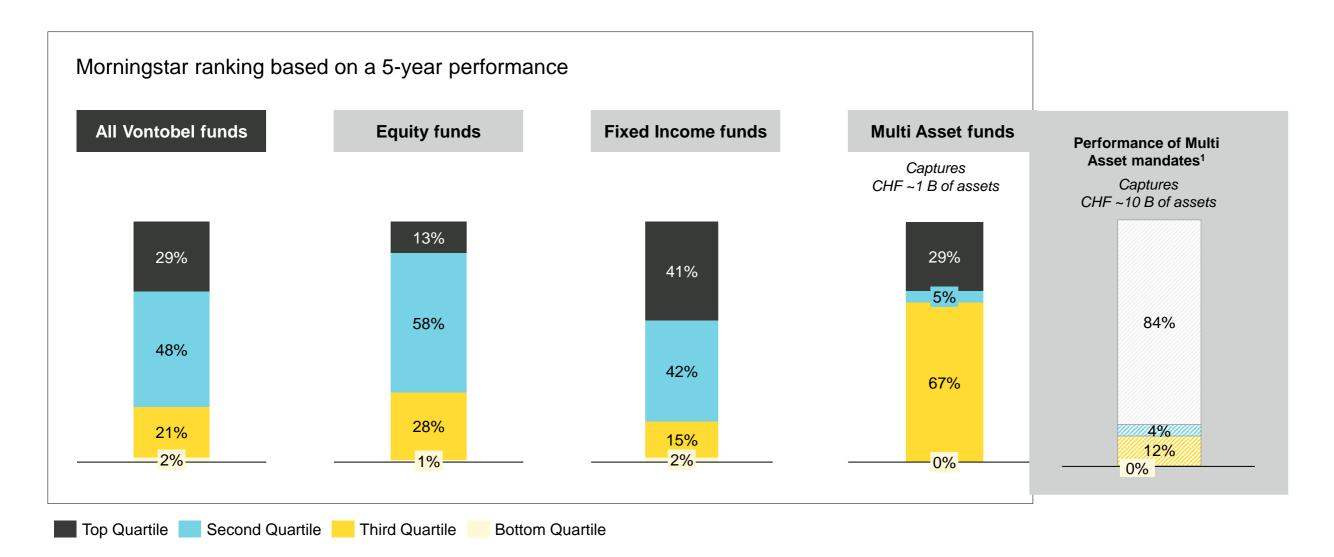


...impacting investment managers including Vontobel

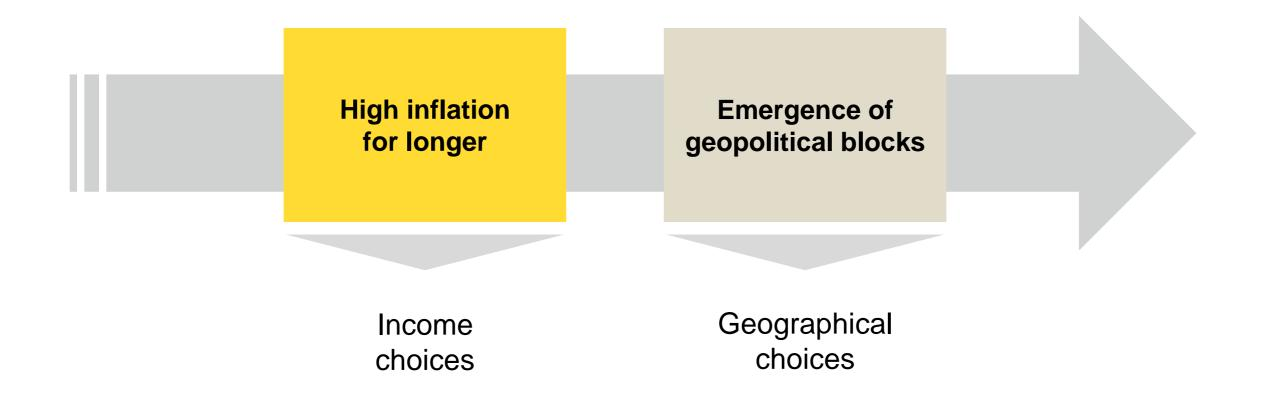


Source: Vontobel Asset Management and Morningstar (August 2022). Based on Asset weighted and 1 year Morningstar Quartile rankings are the fund's total return rank relative to all funds in the same Morningstar category. Vontobel mutual funds only, excluding sub-advisory funds.; 1 Performance based on equivalent peer group

Our 5-year performance rankings are healthy

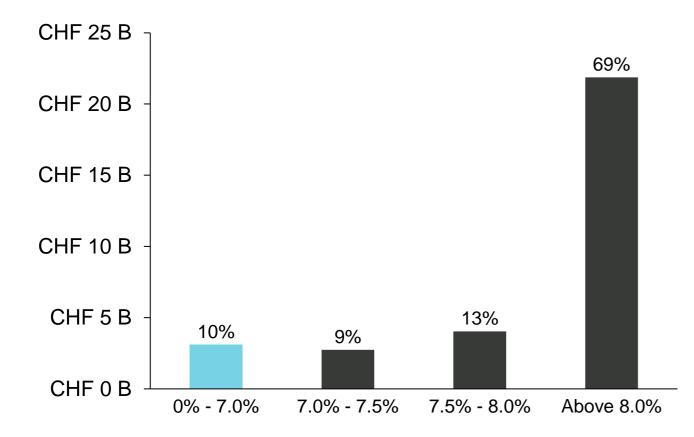


Thinking about potential secular shifts



Our fixed income strategies are specifically active in the high income space

Percentage of our Fixed Income assets by levels of yields Yield in USD terms¹



- 90% of our fixed income assets have a yield above 7%

- By comparison, the Global Aggregate **Benchmark yield is 3.9%**

We manage a full suite of strategies with different geographical focus



We are actively seeking to expand our offering to Private Markets

Our three-pronged approach to addressing the opportunity



In 2023 we will cement **Private Markets** as a building block of our private clients portfolios **through a partnership with an international institutional player**



We will further look to provide diversification and broad choices to our private clients through an **opportunity-based offering**



We are actively **pursuing value creative M&A opportunities** to onboard institutional capabilities



We have four overarching ESG investment principles

Our four ESG investment principles across our 6 boutiques



We incorporate Environmental, Social and Governance ("ESG") considerations into our investment processes, with the belief that over time it will enable our clients to better achieve their investment objectives



As active managers we leverage the tools of engagement and voting to perform our fiduciary duty as stewards of our client's capital



Our investment teams are accountable for the application of our ESG investment principles



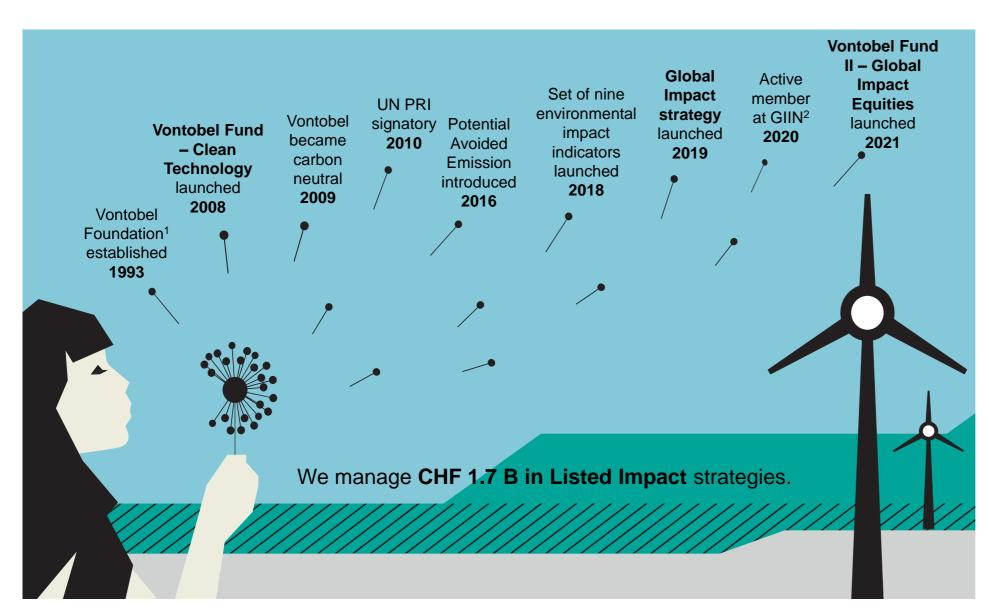
We commit to transparency through disciplined disclosure, reporting and dialogue with all our stakeholders

We believe that ESG considerations are part of our fiduciary duty

We build solutions, in response to our clients' desired investment and ESG objectives

We empower our clients to build a better future

We have a dedicated Impact and Transition range



Clean Tech Impact calculator

CHF ~ 1,000,000	CALCULATE	
Consertion of networks every:	Disputer of networks waves devices:	Circular scenary (increary, mask)
54,142 kWh	109 kW	30 t
Monde class everys to	vacuum	Increase numerical that
34 people	220 t	762 people
to rank and	of annual cod convergence	consume in case day
Provision of defision water:	Vider aread, excepted of treated:	Wata rangement:
5,828 m ³	7,727 m ³	48 t
Stepping water to	Treating watthe state of	Trading wate of
111 people	147 people	96 people
for our year	to can you	to can pair
Cargo / passenger transport by rail:	Calebon heaptife (seepe 1827:	Potential availand carbon emissions (PAE):
261,248 km	79 t CO 2	1,922 t CO2
Carring	Calebong within the address region to	Aundrug surval ensurement surval to
4,930 litters	54 cars	1,313 cars
of decal / gastive	to the result	all Dented

A calculator provided on our Asset Management website for informational purposes only.

It illustrates to investors the calculation of potential effects the investment of a desired amount in the Vontobel Fund -Clean Technology could have on the fund's nine ESG indicators.

The figures are based on the fund's latest Impact Report.

Source: Vontobel Asset Management, as of 30.09.22

1 Vontobel Foundation provides direct and indirect support to charitable endeavors of a cultural, scientific and charitable nature. 2 Global Impact Investing Network.



Strategic Priority 2 Delivering best-in-class private client experiences

Georg Schubiger Head Wealth Management

Our private client business at a glance

We serve our clients through two Client Units, each catering for distinct client profiles, leveraging synergies of skills and technology

Wealth Management

Mainly serving UHNW and HNW clients

Offering holistic wealth management services including discretionary and advisory solutions, financing solutions and wealth services

17 locations globally, with focus and strength in developed markets

Digital Investing

Mainly serving self-directed and affluent clients

Offering structured investment solutions through public distribution as well as the hybrid investment application for the affluent segment volt by Vontobel

Investment specialists located in Zurich, with pan-European public distribution



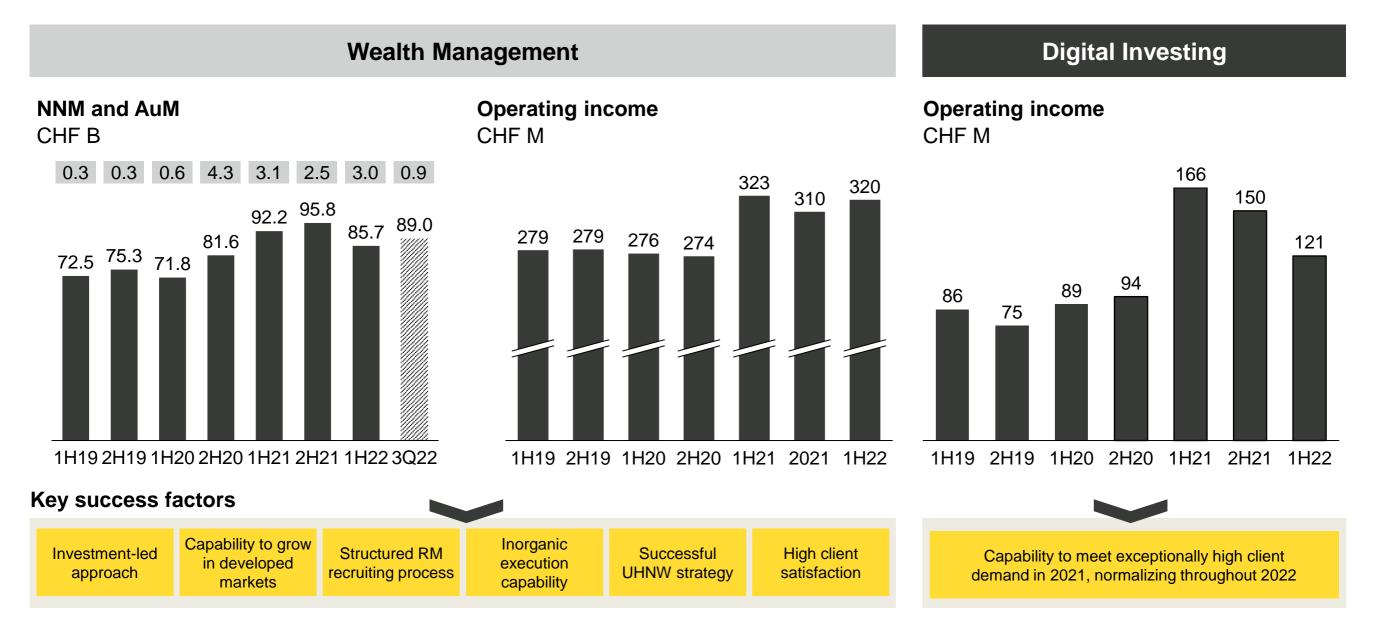
94 B CHF Assets under Management

>950 M Revenues FY 2021

>14 B NNM 2020 to 9M 2022

~700 Employees

We have delivered resilient growth in assets and revenues

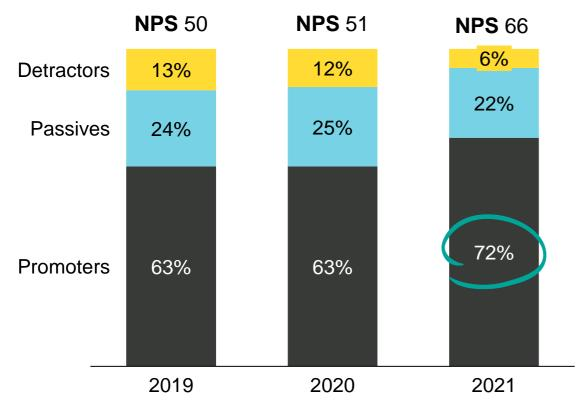


High and increasing client satisfaction

Wealth Management

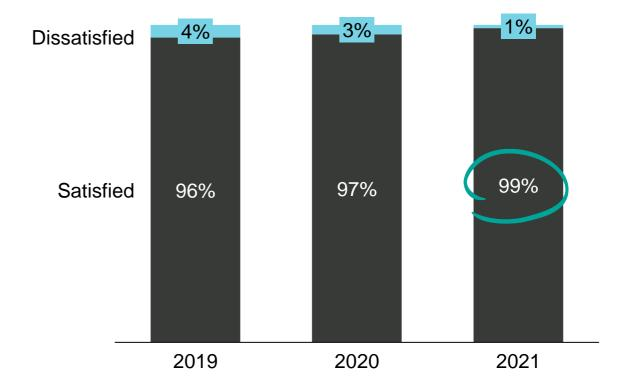
Net Promoter Score

"Based on your experience with Vontobel, **how likely are you to recommend us to a friend or an acquaintance?**"



Client satisfaction

"Considering all your experiences with Vontobel as a client, **how satisfied are you with us?**"



A key differentiator: providing our clients with institutional caliber expertise from our Investment Boutiques

Our private clients access an investment-led modular offering with our Bou

... with our Boutiques at the core

Vontobel

Vontobel Managed Solutions

Clients delegate their investment decisions and execution to us. They can choose between different solutions and investment strategies in various reference currencies.

Vontobel Advisory Services

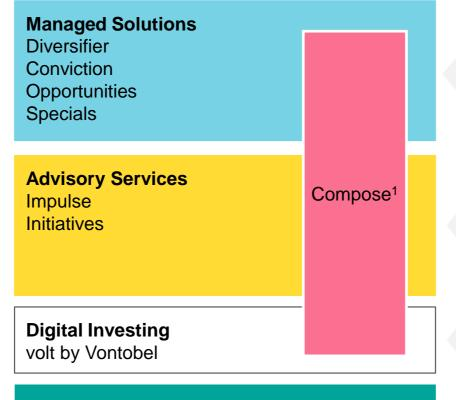
Clients want to benefit from the knowledge and recommendations of our analysts and investment experts. They want to define the investment amount and when and where it is invested.

Vontobel Digital Investing

Investment application targeting affluent clients.

Financing Solutions and Wealth Services

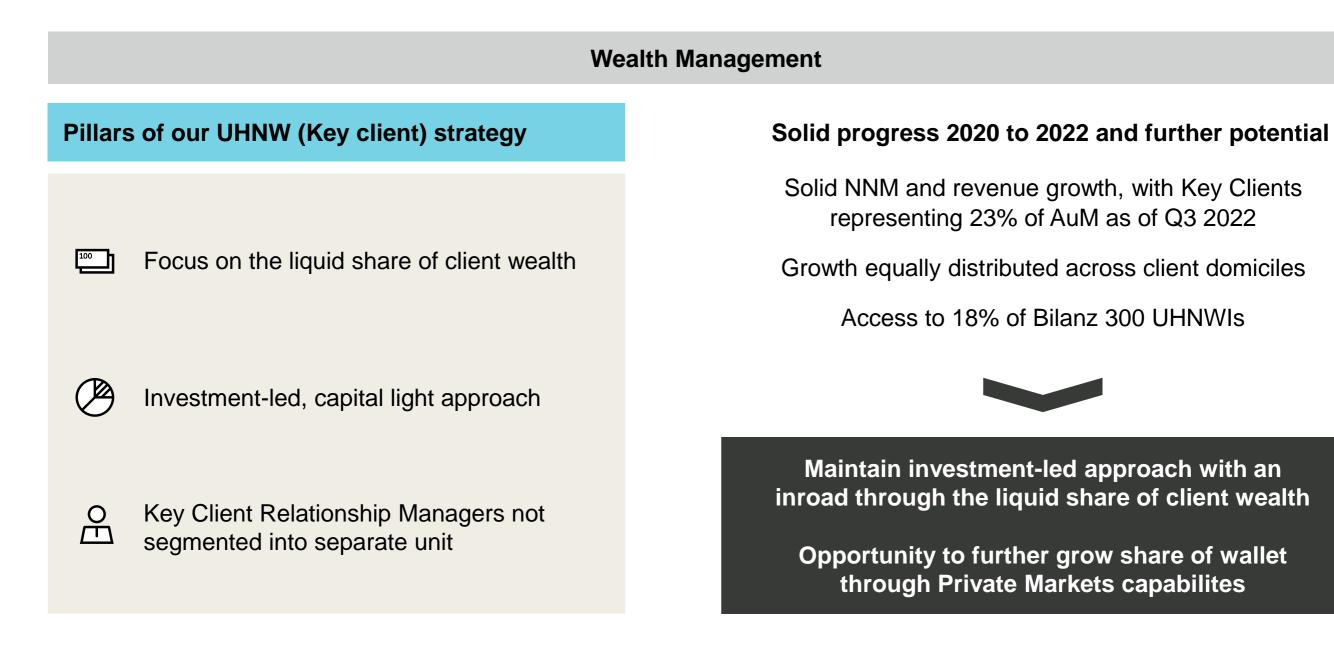
Advice and tailored solutions for, e.g., financing, tax, succession and pension planning.



Financing Solutions and Wealth Services



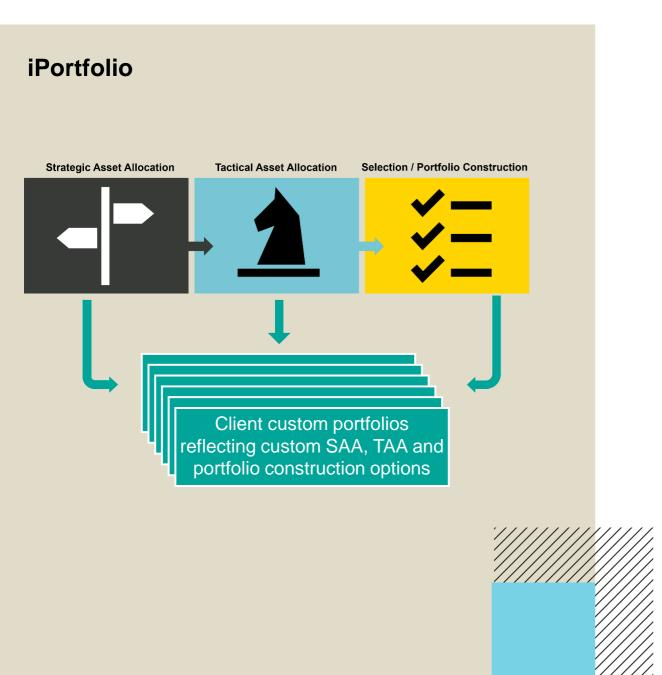
Leading with investments has also enabled success with UHNW clients



We aim to continue our success in 2023 – 2024 by delivering best-in class private client experiences in a strict set of markets

	1 Personalization at scale	2 On-demand service models	3 Strict market focus
Objective	Enable every client to achieve her or his individual investment objectives	Enable every client to seamlessly access our advice in their preferred way, effortlessly finding the right solution for their need	Focus our efforts for maximum growth and client benefit, efficiently scaling while containing complexity, cost and risk
Solution	Mass-customized solutions and advice of institutional caliber	Unified Vontobel private client experience , with strong hybrid capabilites and clear digital journeys	Concentrate on a strict set of developed markets where we have a demonstrated capability and room for growth
Action Examples	Further develop our back-end advisory and discretionary investment engine and client- facing platforms	Strengthen cooperation and leverage skills and technology synergies across DI and WM Expand hybrid capabilites	Switzerland, Germany, Italy, UK, North America and select EM and APAC countries

Showcase "iPortfolio" – enhancing our mass-customization capabilites

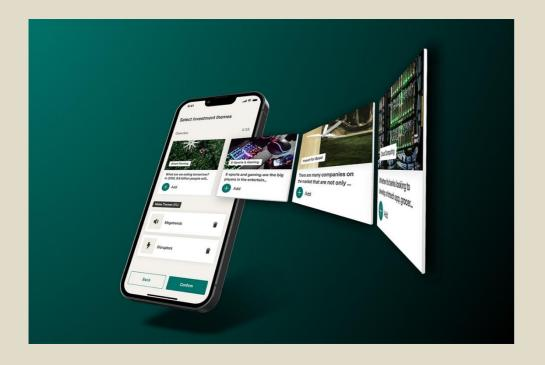



Client portfolio management engine enabling fully customized investment solutions at scale

- Efficient implementation of tailored discretionary portfolios for our UHNW and HNW clients
- Very broad range of parameterization options across strategic asset allocation, tactical asset allocation and instrument selection and exclusions
- Automatically ensures that the house view is reflected as part of the TAA, ensuring consistent alpha capture
- Handles multi asset portfolio management from SAA to implementation, enabling massive scalability without compromising on client customization options
- High scalability at minimal marginal cost

Showcase "volt by Vontobel" – strengthening both our mass-customization and on-demand service capabilities

volt by Vontobel

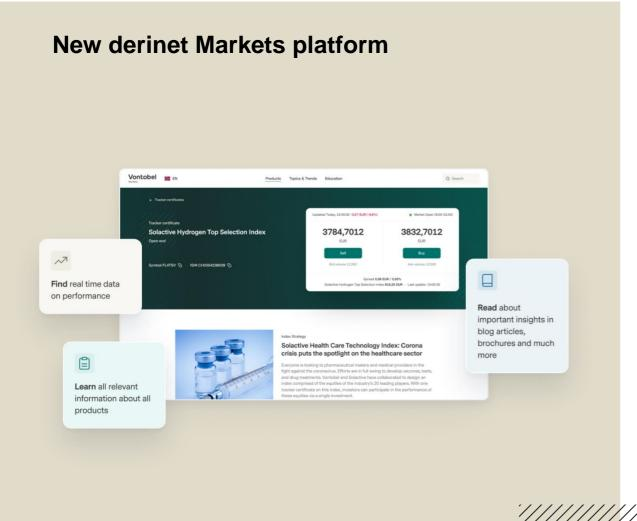




"300 investment experts in one app"

- Investment application for affluent clients utilizing our central investment engine (MARS)
- Investments and retirement capital are actively managed by Vontobel investment experts on a discretionary basis
- Clients decide on investment themes and areas
- Clients receive fully tailored discretionary investment through individual topic selection solution at low marginal cost

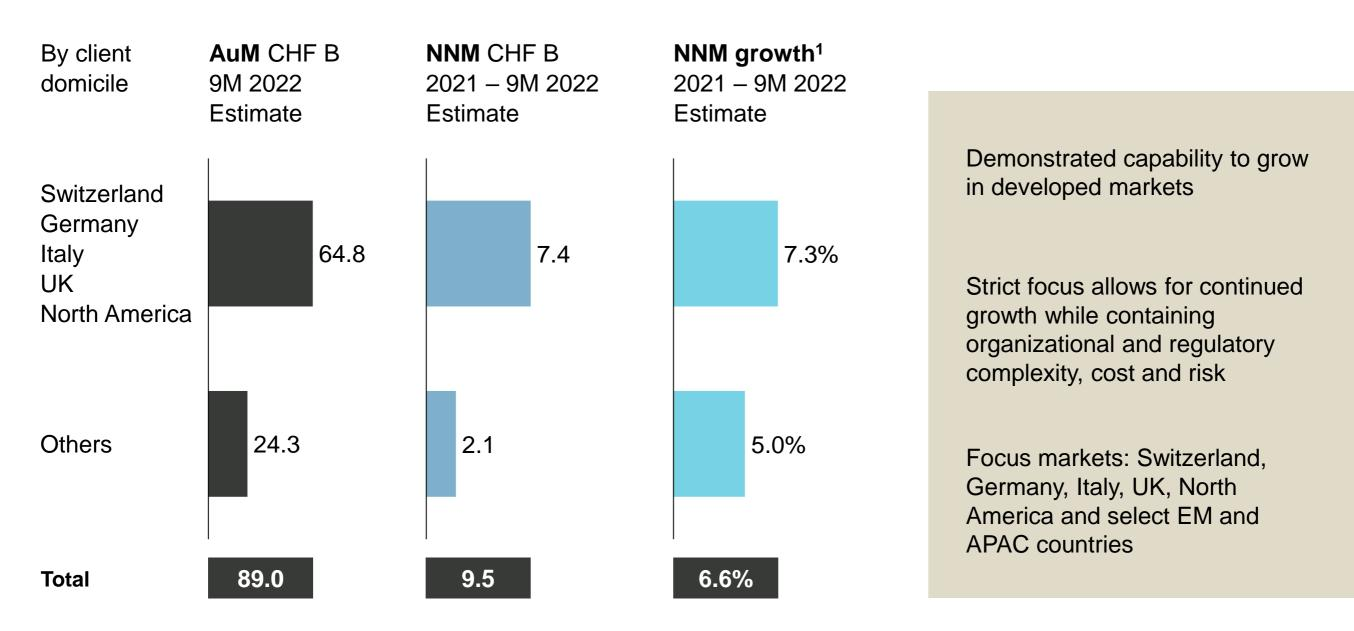
Showcase "new Markets platform" – improving our digital client journeys based on an on-demand service model



New derinet Markets platform providing products, information and investment tools for self-directed investors

- Beyond product information with educational content, investment topics and ideas
- Seek to inspire the 700k+ annual derinet users, growing our share of wallet
- Aim to increase the share of wallet of our selfdirected clients through additional offering alongside their journey
- Improved user experience and optimized SEO
- Being piloted in three Scandinavian countries with country-by-country rollout to follow

We will focus on a delivering best-in-class private client experiences in a strict set of focus markets





Strategic Priority 3 Accelerating our US growth

Georg Schubiger Head Wealth Management

Marko Röder Head Asset Management

Our US business at a glance

Vontobel provides US institutional investors, HNW and UHNW individuals access to Vontobel's leading investment expertise and Boutiques. We serve our clients through two Client Units:

Asset Management


SEC registered investment adviser since 1984

Providing US institutions access to Vontobel's leading multi boutique strategies through proprietary institutional channels and distribution partnerships

Wealth Management¹

Leading Swiss-based SEC registered investment adviser

Serving US UHNW and HNW investors seeking international diversification from our offices in New York, Miami, Zurich and Geneva



$\begin{array}{c} \textbf{20 B} \\ \text{CHF Assets under Management}^2 \end{array}$

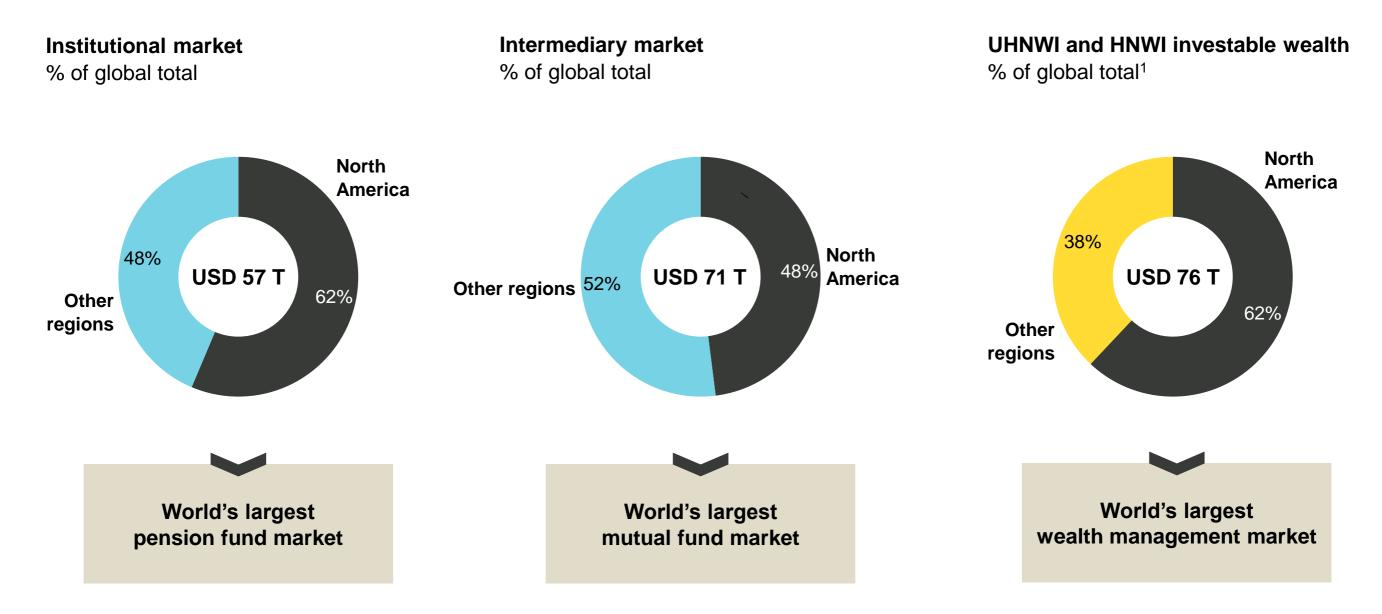
38 years Local presence

~180 Employees

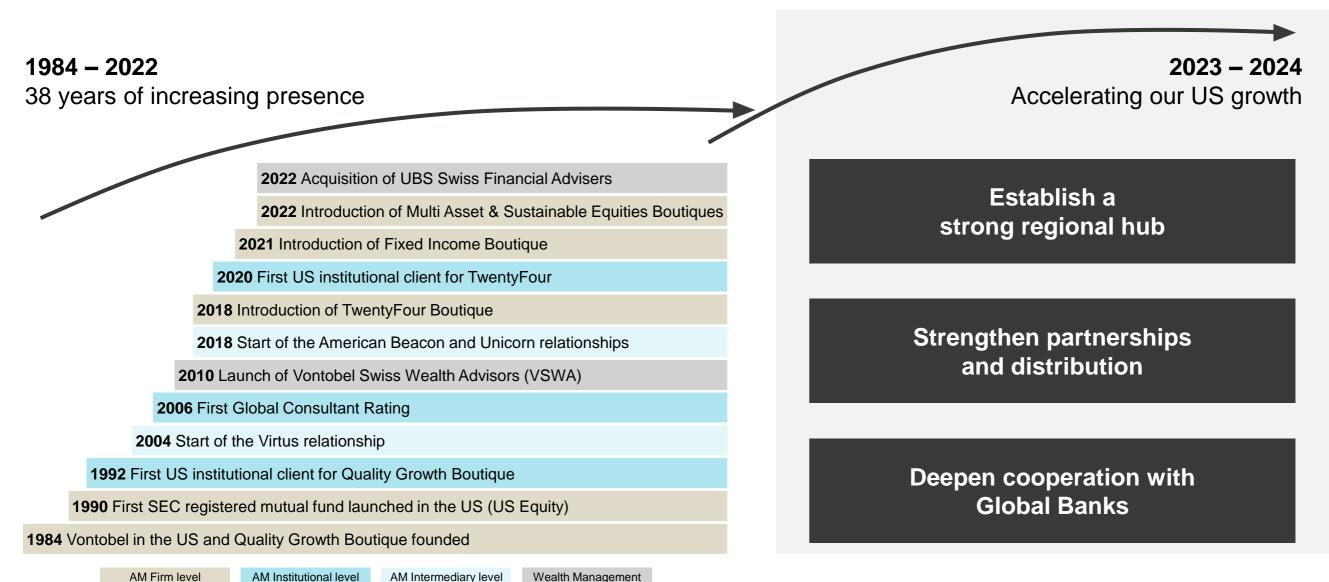
3

US locations: New York, Fort Lauderdale and Miami

North America represents a significant market opportunity



We are building on a multi-decade presence as we accelerate our US growth

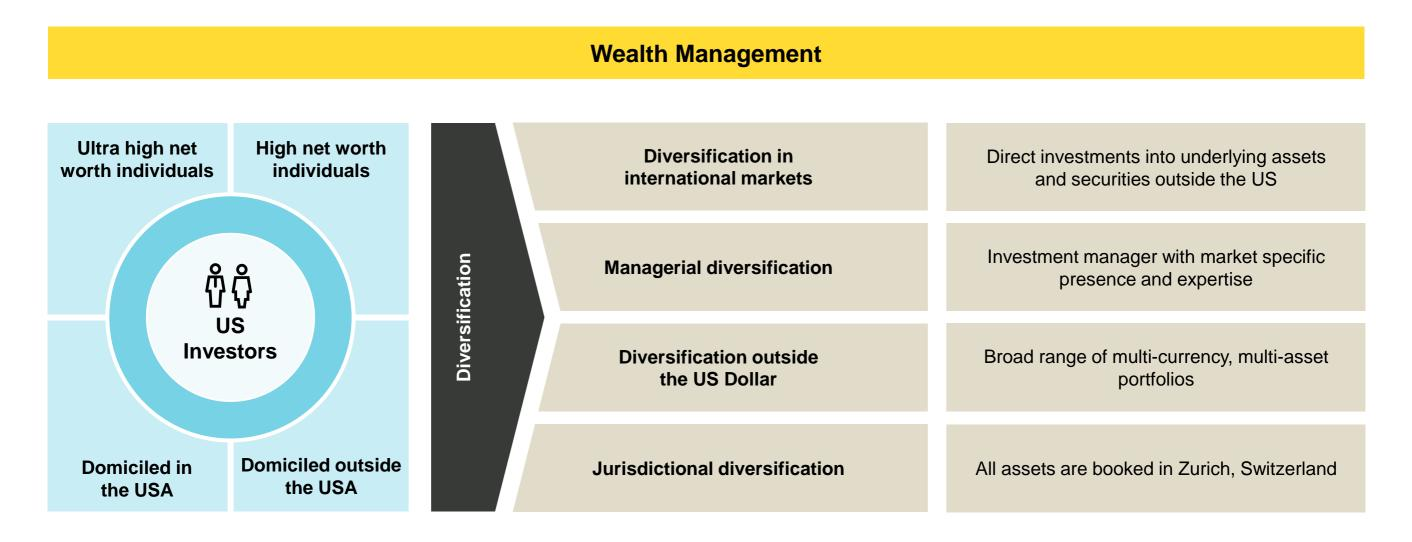


58

We are the clear market leader in serving US wealth management clients seeking international diversification

```
Wealth Management
We serve UHNWI and HNWI US investors
                                                                  Vontobel is the clear market leader
                                                                  AuM for Swiss-based RIAs<sup>1,2</sup>
  Ultra high net
                                             High net worth
                                                                   Vontobel<sup>3</sup>
                                                                                                                       CHF 10
  worth individuals
                                                 individuals
                                                                      Peer A
                             ΰÔ
                                                                      Peer B
                              US
                           Investors
                                                                      Peer C
  Domiciled in
                                                  Domiciled
                                                                      Peer D
                                           outside the USA
  the USA
                                                                      Others
                Vontobel value proposition:
        Diversification and investment-excellence
```

As a client-centric and investment-led wealth adviser, we reflect this client-need and offer a compelling value proposition for US investors



Wealth Management clients have access to module-based investment solutions, addressing individual client preferences

Wealth Management

We offer both discretionary and advisory programs...

Discretionary Solutions



Module-based approach allowing clients to compose their mandates based on investment preference and risk appetite



SFA offers >40 options when combining the available programs with defined investment area



Main program currencies are USD, CHF and EUR

... in connection with state-of-the-art investment services

Service Highlights

All portfolios are customizable (starting at CHF 1m) Dedicated US Investment Management Team

Advisory Solutions



Active investment recommendations, while the decisions are with the client



/ t \

Clients choose their investment strategy (conservative, moderate, aggressive)

Additional precious metals advisory mandate which includes investments in physical precious metals holdings in Switzerland

> 1099 tax reporting and detailed tax statement breaking down different currencies and asset classes

We will expand through direct client acquisition, the UBS partnership and by expanding our product offering

Wealth Management

Direct

UBS partnership

Asset Management

US Institutional

US Intermediary

US Offshore Intermediary

LatAm Institutional

Canada Institutional



Direct client acquisition

- Extensive collaboration with multipliers and centers of influence such as law firms, trust companies and tax advisers
- Direct recommendation and via personal network of experienced relationship managers
- Our local branches in New York and Miami strengthen a close relationship with local clients and networks



Acquisition via partnership with UBS


- Exclusive partnership with UBS WM Americas with more than 6,000 financial advisers
- Given the size of the network of UBS Americas, the partnership is highly scalable and financially attractive
- Extensive joint marketing activities with UBS in progress

Foundation for a strong partnership as both channels only focus on US clients seeking international diversification with their assets to be booked in Switzerland

With our local branches (Miami, New York) and as registered investment advisers (RIA) with the SEC in combination with SFA's FINMA license as securities firm ("Wertpapierhaus"), we are able to cover the on- and offshore business with respective prospects

We will post full integration of Vontobel SFA roll out a unified and enlarged offering including full access to Vontobel's investment capabilites.

We provide institutional caliber investment services to US institutions, consultants and intermediaries

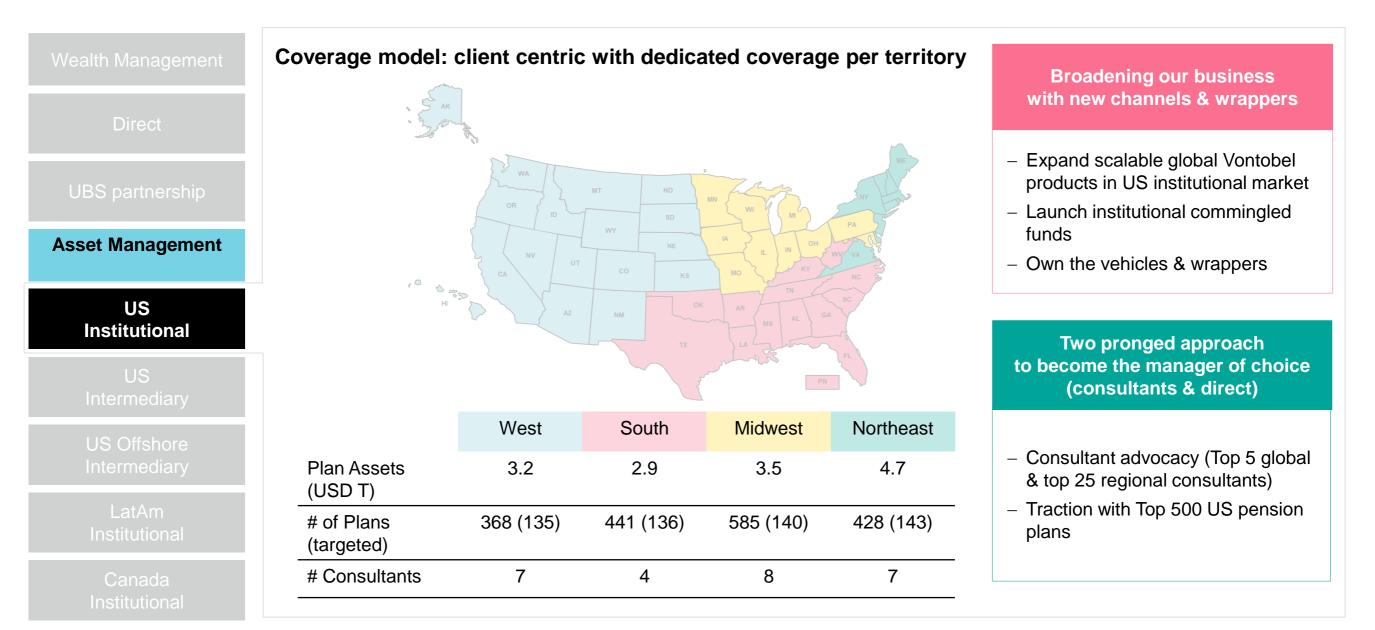


Access to Vontobel's multi-boutique offering

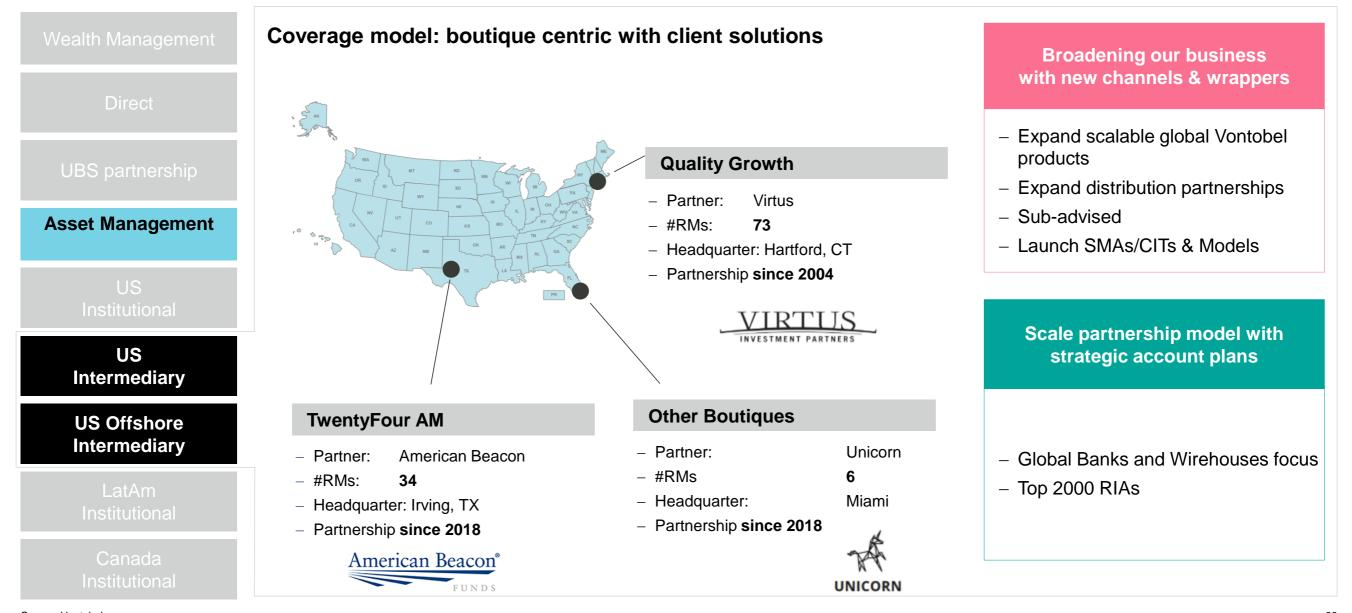
Vontobel Asset Management in the US – Channels

Asset Management						
US Institutional	US Intermediary	US Offshore Intermediary	LatAm Institutional	Canada Institutional		
Multi-boutique strategy initiated in 2018	Multi-boutique strategy initiated in 2020	Multi-boutique strategy initiated in 2019	Multi-boutique strategy initiated in 2019	Multi-boutique strateg initiated in 2021		
Market Size ² USD 35.0 T	Market Size ¹ USD 34.0 T	Market Size ³ USD 650 B	Market Size⁴ USD 727 B	Market Size ² USD 3.4 T		
Proprietary	Distribution Partner Virtus & American Beacon	Distribution Partner Unicorn	Distribution Partner Altis	Proprietary		
	VIRTUS Investment partners	UNICORN				
	American Beacon [®]					

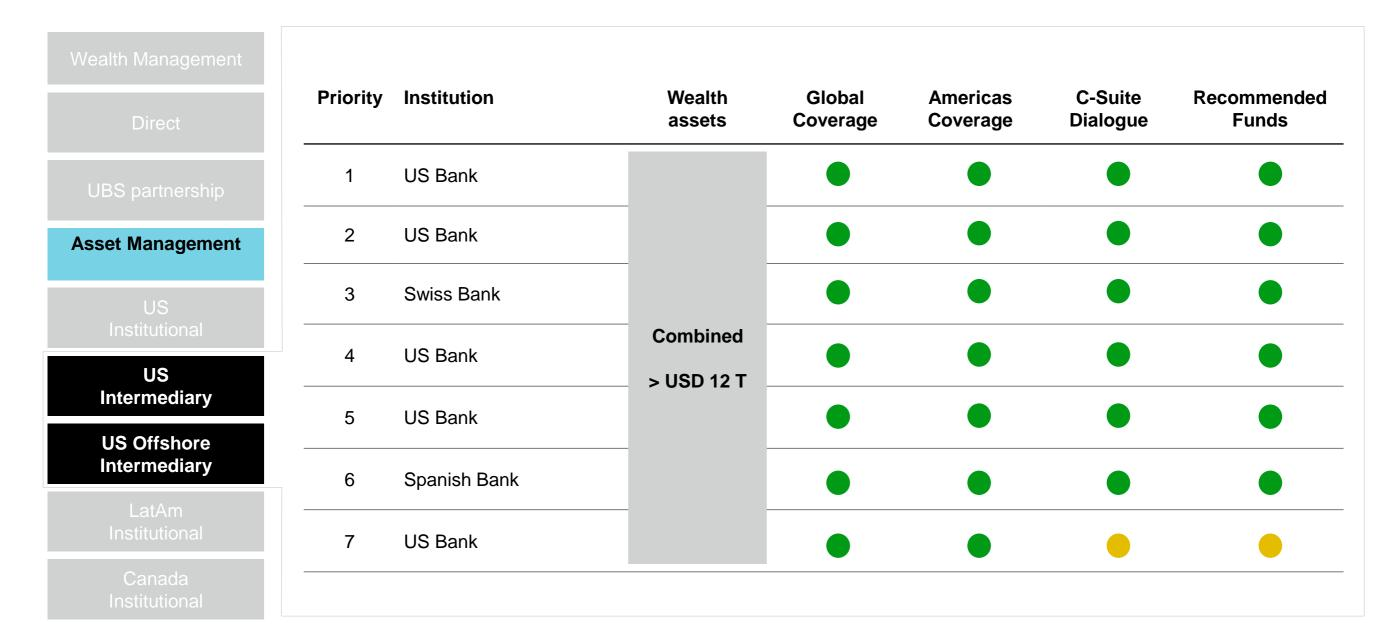
We will grow the US institutional segment by broadening our business and becoming the manager of choice



We will grow the US intermediary segment by scaling our partnership model



We will deepen our relationships with Global Banks



Key success factors for accelerating our US growth

Expand Vontobel as a best in class multiboutique investment firm in the US

Finalize the integration of Vontobel SFA

Offer top differentiated strategies with style consistent investment performance and superior client service

Roll out a unified expanded offering with full access to Vontobel investment capabilities

Leverage partnerships in US intermediary business and take advantage of proprietary US institutional distribution

Grow our business through the UBS partnership and direct client acquisition



Strategic Priority 4 Scaling value creation

Thomas Heinzl CFO

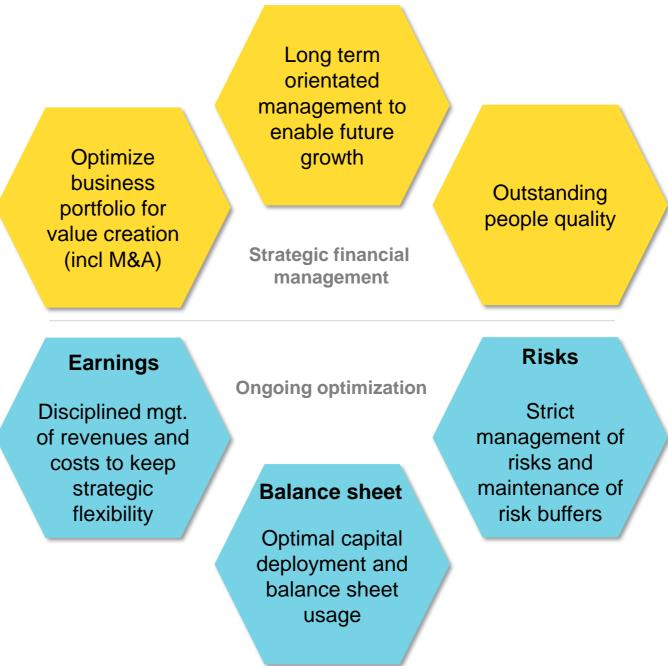
Felix Lenhard COO, Head Technology & Services

Caroline Knöri Head Human Resources

Capital management Thomas Heinzl, CFO

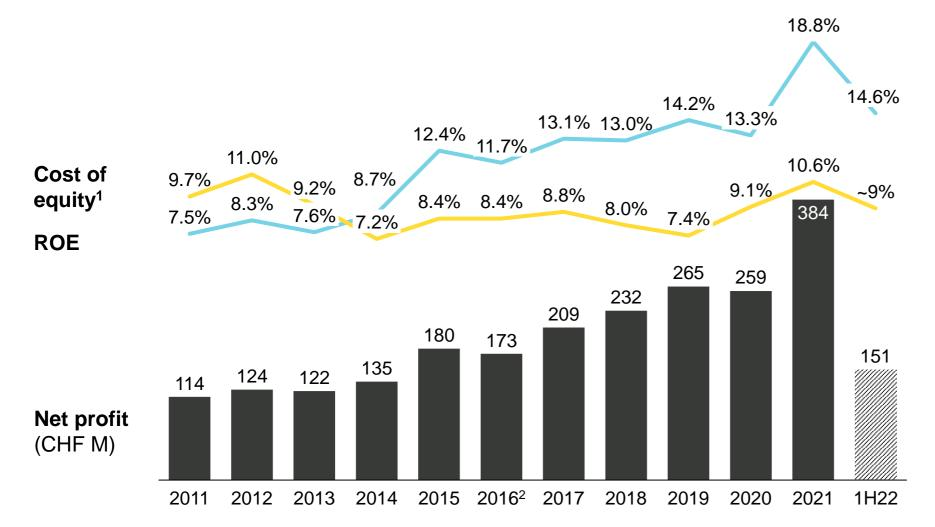
Translating our strategy (the "how")

Long-term value creation through a capital light business model with conservative risk profile



Strong value creation for shareholders over last 10 years



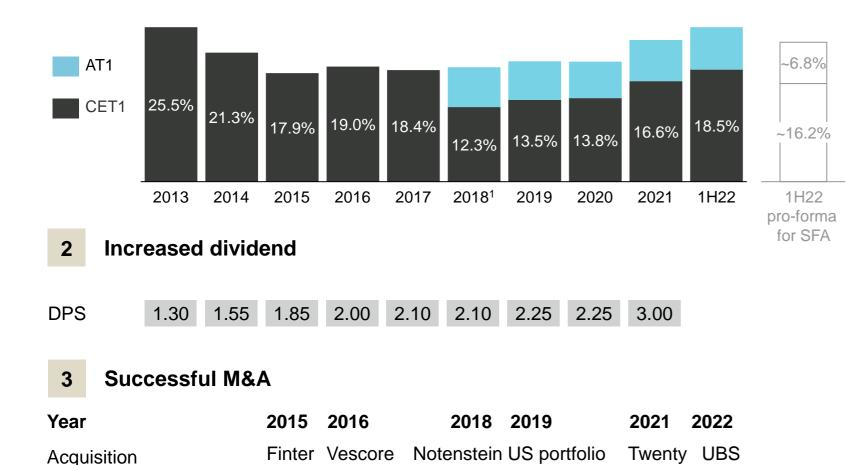


- Step by step move towards capital accretive business model since 2011
 - Capital accretive business model drove attractive shareholder value generation
 - Economic value generated since 2011 used to
 - a. Strengthen capital ratios
 - b. Increase dividend
 - c. Successfully drive inorganic growth

Continued focus on value creation (capital perspective)



1 Strengthened capital ratios



La Roche Lombard

Odier

Four

(100%)

AM

SFA

- Continue to maintain strong capital position with CET1 ratio in excess of 12% and a total capital ratio in excess of 16%
- Shareholder friendly dividend policy with a target payout ratio of more than 50% for shareholders with total of CHF 1.1 B in dividends paid over last 10 years
- Continue strong track record of inorganic expansion in current market environment

1 Additional Tier 1 bond of CHF 450 M, issued 2018 in conjunction with the acquisition of Notenstein La Roche

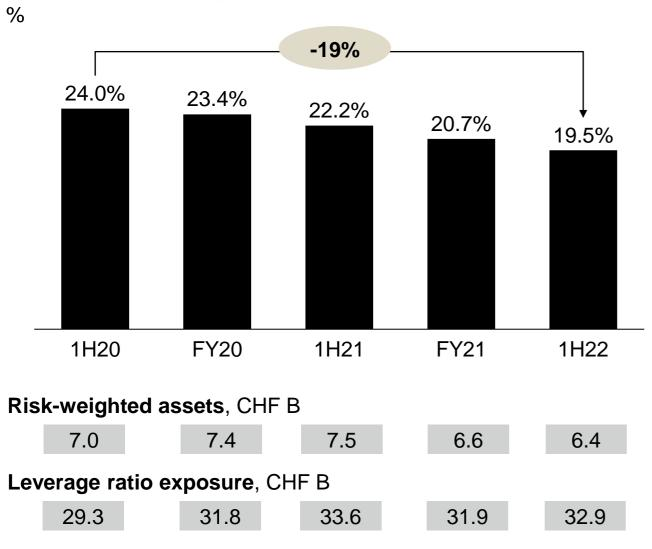
Four AM (60%)

Twenty

1 Maintain a strong capital position



Reduced RWA density¹



Efficient use of capital as a resource

- Inclusion of capital charges in all strategic decisions (e.g., product launches, lending approval, pricing, capital budgeting and investment case monitoring)
- Operational risk capital optimization
- Deploy advanced optimization and planning
- Structural balance sheet optimization and optimization of banking/trading book (also in preparation of Basel III final)

3 M&A as value enhancing booster of organic growth




Strong track record of inorganic growth through "bolt-on" acquisitions Capacity and capability for disciplined acquisitions

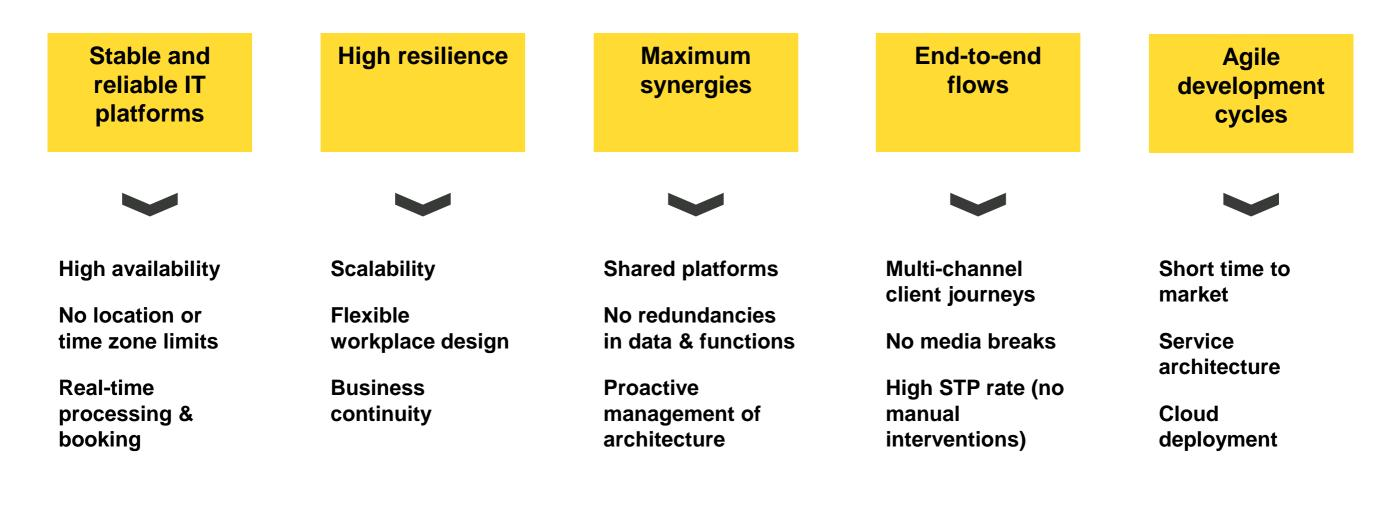
Strong capital position

Demonstrated execution and integration capability Finter Bank Notenstein **TwentyFour AM** CHF 1.6 B ACA¹ La Roche Remaining 40% stake **TwentyFour AM** CHF 15.9 B ACA¹ Attractive valuation levels CHF 24 B AuM² Initial 60% stake Potential acquisition areas 2015 2016 2018 2019 2021 2022 Swiss booked HNWI or Core **Private Market capabilites** affluent in focus markets **US Portfolio of** Vescore **UBS SFA** Domestic WM growth Lombard Odier ~CHF 15 B ACA¹ CHF 6.2 B AuM³ Public equities capabilities opportunities ~CHF 0.7 B AuM in focus markets

Operational excellence Felix Lenhard, COO, Head Technology & Services

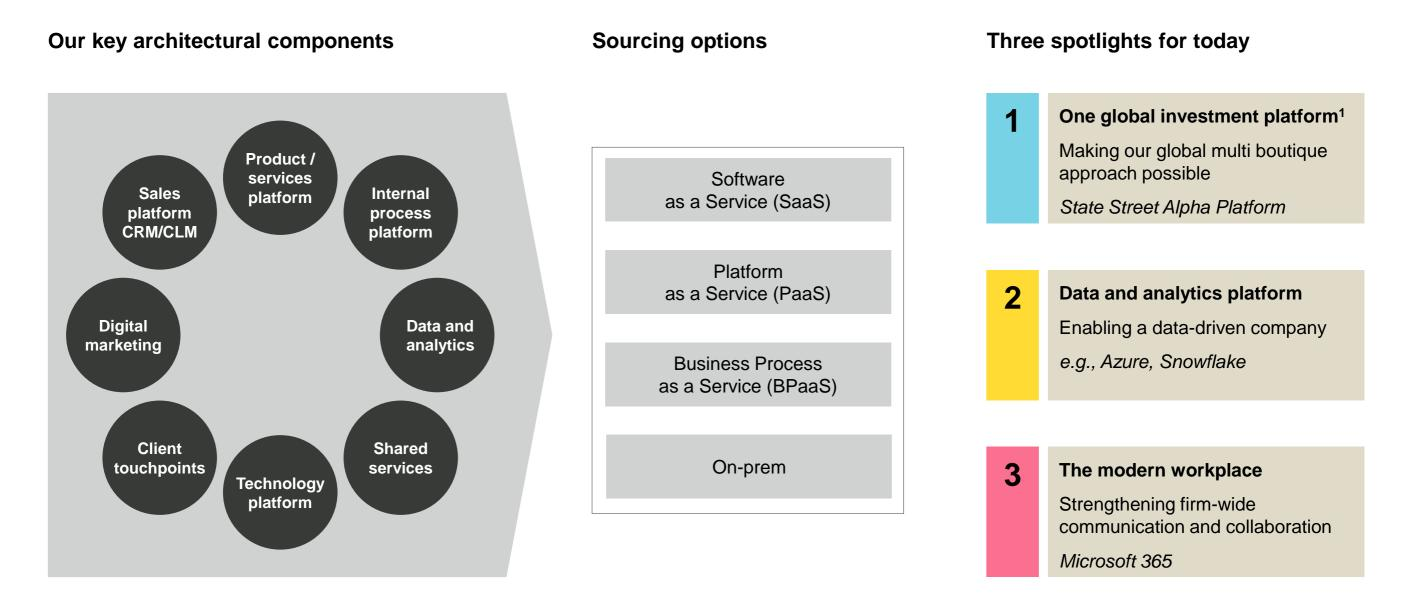


Operational excellence in the light of the on-going digital transformation



Strong IT governance is key (business alignment, architectural oversight, independent control)

We partner with best-in-class platform or service providers to scale operational excellence



Vontobel

The comprehensive implementation of one investment platform in partnership with State Street is a strategic enabler for our US expansion

Comprehensive implementation of a "state of the art" solution

Full service middle office outsourcing

Trade Management Reconciliation Record Keeping Cash Administration Asset pricing Corporate Actions Income OTC Processing & Pricing Collateral Management Performance Calculation Data Management & Quality Control

IT outsourcing

Front Office Platform Da Portfolio Management Execution Investment Control Performance & Attribution

Data Platform Instruments Positions Transactions Performance Risk figures

Scalable strategic enabler

Enables US access to our full multi-boutique offering

Highly scalable platform

Greater agility in launching new strategies Support growth of the business

State of the art client service

Data sourcing enabling data-driven solutions Improved transparency and agility Market-leading front-to-middle office platform

One global model

Reduced operational risk Open and adaptable platform Global overview of performance and risk



Alpha Platform

We will further enhance the Vontobel data & analytics platform, advancing the goal we set out already in 2020 to transform Vontobel into a data-driven firm



Strategic goals

Transform Vontobel into a data-driven firm

Satisfy increasing demand for analytical insights

Unleash the power of technology, data & analytics and transform the Vontobel data "treasure" into tangible business value

♣

Solution

We have implemented one single cloudbased data and analytics platform based on Azure and Snowflake

Scalable platform with the capability to add use cases with evolving business requirements, also on a self-service basis

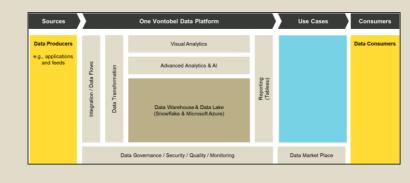


Clear use cases

DI structured investment solutions Margin Management, Auto Hedger

Reporting and Business Intelligence Global Management Information System

Vontobel Data & Analytics Platform



Customer 360 Wealth Management churn prediction


Investments Machine learning applications in our investment processes

Expanding a robust foundation for modern working, communication & collaboration in partnership with Microsoft


 We are meeting the increasing need for digital communication and collaboration, enabling the work-place of the future

3

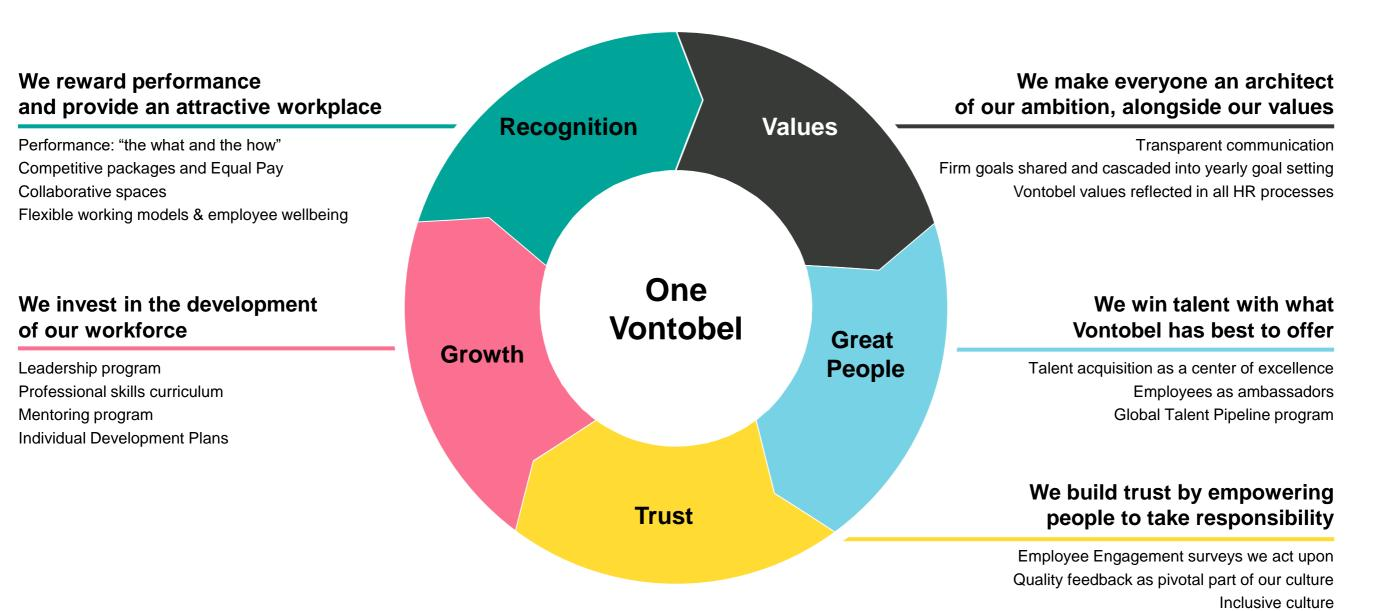
- Deployed the highly scalable Microsoft 365 cloud-based platform in our enterprise environment
- Currently facilitating approximately 400 thousand messages and 30 thousand digital or hybrid meetings firm-wide per month
- Rolling out additional capabilites of the platform to further strengthen collaboration



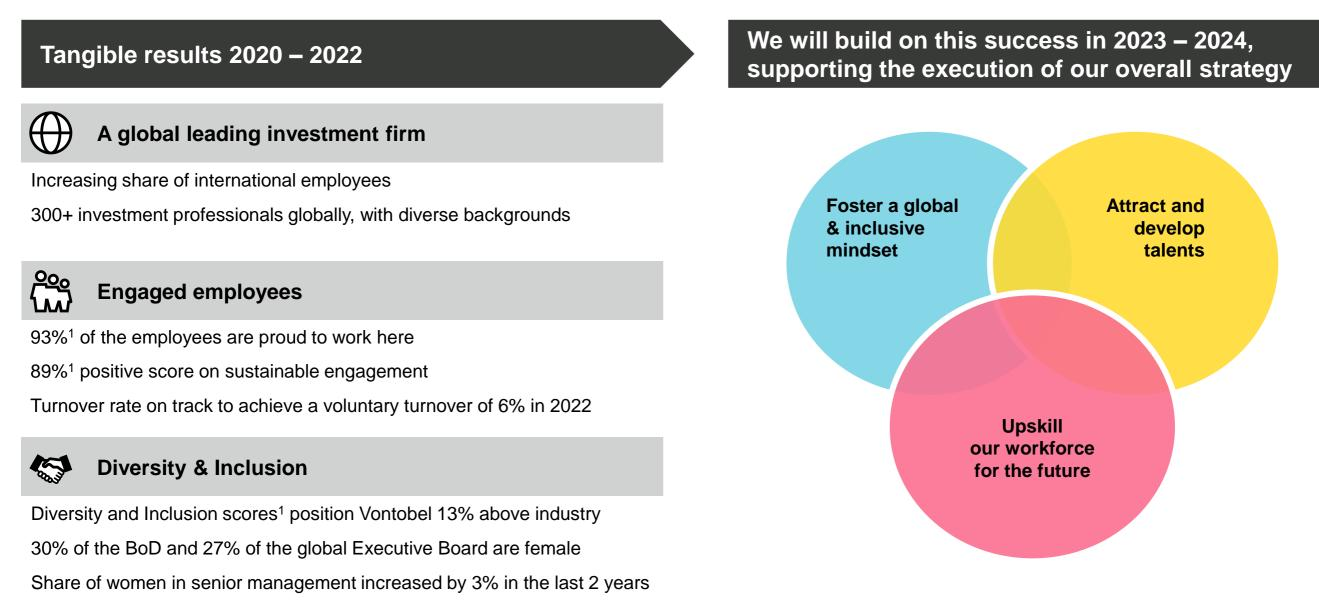
Talent Development Caroline Knöri, Head Human Resources



As outlined with our Strategic Priorities 2020-2022 we have executed on our objective to make Vontobel a great place to work with a strong performance culture



We have achieved tangible results over the last two years and will further build on these during our next strategic sprint 2023 – 2024





Wrap-up

Zeno Staub CEO

Investor Day 2022

Key messages



We have a long track-record of value creation with attractive shareholder returns

Our 2023 – 2024 Strategic Priorities will take us one step closer towards our 2030 ambition

We will intensify our efforts to structurally improve our efficiency

We will support our clients in navigating the challenging markets and achieving their objectives

Strategic Priorities 2023 – 2024





Delivering best-in-class private client experiences





Scaling value creation